



## Bloomberg Philanthropies

## GLOBAL REPORT ON DROWNING

## PREVENTING A LEADING KILLER



WHO Library Cataloguing-in-Publication Data:

Global report on drowning: preventing a leading killer.

- 1.Drowning prevention and control. 2.Drowning mortality. 3.Health Policy.
- 4. National Health Programs. 5. Safety Management. I. World Health Organization.

ISBN 978 92 4 156478 6 (NLM classification: WA 292)

#### © World Health Organization 2014

All rights reserved. Publications of the World Health Organization are available on the WHO website (www.who.int) or can be purchased from WHO Press, World Health Organization, 20 Avenue Appia, 1211 Geneva 27, Switzerland (tel.: +41 22 791 3264; fax: +41 22 791 4857; e-mail: bookorders@who.int).

Requests for permission to reproduce or translate WHO publications – whether for sale or for non-commercial distribution – should be addressed to WHO Press through the WHO website (www.who.int/about/licensing/copyright\_form/en/index.html).

The designations employed and the presentation of the material in this publication do not imply the expression of any opinion whatsoever on the part of the World Health Organization concerning the legal status of any country, territory, city or area or of its authorities, or concerning the delimitation of its frontiers or boundaries. Dotted and dashed lines on maps represent approximate border lines for which there may not yet be full agreement.

The mention of specific companies or of certain manufacturers' products does not imply that they are endorsed or recommended by the World Health Organization in preference to others of a similar nature that are not mentioned. Errors and omissions excepted, the names of proprietary products are distinguished by initial capital letters.

All reasonable precautions have been taken by the World Health Organization to verify the information contained in this publication. However, the published material is being distributed without warranty of any kind, either expressed or implied. The responsibility for the interpretation and use of the material lies with the reader. In no event shall the World Health Organization be liable for damages arising from its use.

Printed in Spain.

## CONTENTS

FOREWORD	
CONTRIBUTORS	iv
ACKNOWLEDGEMENTS	iv
ABBREVIATIONS	v
EXECUTIVE SUMMARY	vii
INTRODUCTION	1
SECTION 1  DROWNING - A NEGLECTED PUBLIC HEALTH ISSUE	3
SECTION 2 FEN ACTIONS TO PREVENT DROWNING	18
SECTION 3 CONCLUSION AND RECOMMENDATIONS	41
APPENDIX 1 PREVENTING DROWNING - FURTHER READING AND RESOURCES	44
APPENDIX 2 Data	49



### **FOREWORD**

Every hour of every day more than 40 people lose their lives to drowning. Whether it is small children slipping unnoticed into a pond, pool or well; adolescents swimming under the influence of alcohol or drugs; passengers on vessels that capsize; or residents of coastal communities struck by floods, the daily toll of this leading global killer continues its quiet rise.

The Global report on drowning is the first World Health Organization report dedicated exclusively to drowning - a highly preventable public health challenge that has never been targeted by a global strategic prevention effort. This report aims to change this. It sets out current knowledge about drowning and drowning prevention, and calls for a substantial scaling up of comprehensive efforts and resources to reduce what is an intolerable death toll, particularly among children and adolescents.

While drowning is a leading cause of death worldwide, particularly in low- and middle-income countries, prevention is possible. Evidence shows that a range of interventions are effective at preventing drowning. Among others, these include the strategic use of barriers to control access to water, provision of safe places such as day care centres for pre-school children, and teaching school-age children basic swimming skills. Progress in other areas called for in this report includes better and more integrated flood risk management; improved boating, shipping and ferry regulations; and development of national water safety policies.

Advances in many of these areas are feasible for low- and middle-income countries, although they will need political will and technical support to achieve them. Some interventions, such as day care centres, provide benefits beyond drowning prevention.

Drowning also has important intersections with a range of major agendas, including climate change; mass migration, including of asylum seekers; and child and adolescent health. The multisectoral nature of drowning prevention demands improved coordination across various agendas and sectors.

While there is much to learn about drowning and drowning prevention, we must take proven, preventive action while research continues. This means urgently targeting vulnerable populations in exposed communities with strategies most likely to save lives.

Drowning has a similar burden today as diseases such as diarrhoea and measles in the 1970s and 1980s. These were daunting challenges that nonetheless were made the subject of concerted prevention efforts by national governments, nongovernmental organizations and international bodies. This approach can be successful today to reduce the global drowning burden.



**Margaret Chan** Director-General, World Health Organization

### CONTRIBUTORS

#### **EDITORIAL GUIDANCE**

#### **Editorial committee**

David Meddings Adnan A Hyder Joan Ozanne-Smith Aminur Rahman

#### **Executive editor**

**David Meddings** 

#### **Advisory committee**

Stephen Beerman Joost Bierens Lauren S Blum Anuradha Bose Christine M Branche Ruth Brenner Alfredo Celis Richard C Franklin Jonathan P Guevarra Olive Kobusingve Michael Linnan Kevin Moran Linda Quan AKM Fazlur Rahman Frederick Rivara Justin Scarr Gordon S Smith

### **ACKNOWLEDGEMENTS**

The World Health Organization would like to thank the members of the Editorial and Advisory committees whose contributions and peer review made the *Global report on drowning* possible.

The report also benefited from the contributions and review of a number of other people. In particular, acknowledgement is made to Angela Burton, who edited the report. Additional input and thoughtful reviews were contributed by Grant Baldwin, Jonathon Passmore and Carolyn Staines. Rebecca Bavinger, Jennifer Ellis, Kelly Henning and Kelly Larson from Bloomberg Philanthropies also contributed thoughtful reviews. Comments and contributions were also received from Erin Cassell, Milhar Fuazudeen, John Harding, Ashok Mahapatra, José Riera, Sumbul Rizvi, Katja Rytkoenen and Cecilia Scharp.

Other WHO staff who contributed to the report include Jonathan Abrahams, Rudi Coninx, Richard Johnston, Hyo-Jeong Kim, Etienne Krug, Rachel Mackenzie, Doris Ma Fat, Colin Mathers, Margie Peden and Florence Rusciano.

Finally the World Health Organization wishes to thank Bloomberg Philanthropies for its generous financial support for the development and publication of this report.

### **ABBREVIATIONS**

CPR Cardiopulmonary resuscitation

International Classification of Diseases ICD IMO International Maritime Organization International Life Saving Federation ILS NGO Nongovernmental organization

United Nations High Commissioner for Refugees UNHCR

United Nations Children's Fund UNICEF

United Nations Office for Disaster Risk Reduction UNISDR

WHO World Health Organization

#### **REGIONS OF THE WORLD HEALTH ORGANIZATION**

AFRO African Region

**AMRO** Region of the Americas

**EMRO** Eastern Mediterranean Region

**EURO** European Region

South-East Asia Region SEARO **WPRO** Western Pacific Region



## **EXECUTIVE SUMMARY**

Drowning is a serious and neglected public health threat claiming the lives of 372 000 people a year worldwide.

More than 90% of these deaths occur in low- and middle-income countries.

This death toll is almost two thirds that of malnutrition and well over half that of malaria - but unlike these public health challenges, there are no broad prevention efforts that target drowning.

### **EXECUTIVE SUMMARY**

While this report addresses drowning across all countries and ages, the particularly high incidence of drowning in low- and middleincome countries and among children and young people makes these countries and groups a central focus.

#### **OUR MESSAGE:** PREVENTION IS VITAL

Once someone starts to drown, the outcome is often fatal. Unlike other injuries, survival is determined almost exclusively at the scene of the incident, and depends on two highly variable factors: how quickly the person is removed from the water, and how swiftly proper resuscitation is performed.

Prevention, therefore, is vital.



#### **SECTION 1 DROWNING - A NEGLECTED PUBLIC HEALTH ISSUE**

#### **GLOBAL BURDEN**

Alarmingly, drowning is among the 10 leading causes of death of children and young people in every region of the world, with children aged under 5 years disproportionately at risk and males twice as likely to drown as females. Over half of casualties are aged under 25 years. Income levels also have an impact - the overwhelming majority of drownings happen in low- and middle-income countries where people have close daily contact with water for work, transport and agriculture.

#### LIMITATIONS OF DATA

Data collection in many low- and middleincome countries is limited, hampering the planning, implementation and monitoring of drowning prevention measures. In addition, the way deaths are classified means the full extent of the world's drowning problem is underrepresented - statistics currently exclude intentional drowning (for example, suicide and homicide), as well as drowning deaths resulting from flood disasters and water transport incidents. Data on non-fatal drownings, which could reveal something about the burden of serious injury and lifelong disability, are not routinely collected.

#### **KEY RISK FACTORS**

Lack of barriers controlling exposure to water bodies and lack of adequate, close supervision for infants and young children are a drowning risk, as are poor swim skills and low awareness of water dangers. In addition, high-risk behaviour, including consuming alcohol while engaging with water, is a risk among young people and adults. Other risk factors are transport on water and water crossings, lack of safe water supply, and flood disasters.

<sup>1</sup> Using the International Classification of Diseases (ICD) 10, WHO's global drowning mortality estimates are based only on deaths where drowning is classified as the external cause of death (i.e. where drowning was the event that caused the death - for example, a child drowning in a well), and not those where drowning was only the consequence of another classified external cause of death (e.g. transport incident, suicide, homicide, flood disaster, etc.).

#### **SECTION 2** TEN ACTIONS TO PREVENT DROWNING

High-income countries have reduced their drowning burden and some of the strategies used have been successfully adapted in low- and middle-income settings. Based on available evidence, Section 2 sets out 10 actions that can help prevent drowning.

#### **COMMUNITY-BASED ACTION**

- Install barriers controlling access to water.
- Provide safe places (for example, a crèche2) away from water for pre-school children, with capable child care.
- 3. Teach school-age children basic swimming, water safety and safe rescue skills.
- Train bystanders in safe rescue 4. and resuscitation.
- 5. Strengthen public awareness of drowning and highlight the vulnerability of children.

#### **EFFECTIVE POLICIES AND LEGISLATION**

- Set and enforce safe boating, shipping and ferry regulations.
- 7. Build resilience and manage flood risks and other hazards locally and nationally.
- 8. Coordinate drowning prevention efforts with those of other sectors and agendas.
- 9. Develop a national water safety plan.

#### **FURTHER RESEARCH**

10. Address priority research questions with well-designed studies.

Drowning is an important public health issue with major impacts on children and youth. Drowning is preventable. Proven strategies implemented at household, community and national level range from teaching basic swim skills and installing barriers that control exposure to water hazards, to providing safe spaces for children such as crèches and learning about safe rescue. Tailored to individual settings and risk groups, countries should take steps to improve data on drowning mortality and morbidity, and establish a national water safety plan.

Drowning is a multisectoral issue. Drowning prevention strategies have much in common with other public health agendas including safe water supply, rural development, disaster risk management and child health. More must be done to maximize these synergies for example, village-based day care for pre-school children not only provides the early child development benefits associated with day care, it also prevents drowning and provides employment. Likewise, drowning risks could become a more clearly stated consideration of disaster risk management efforts in settings where flood disasters occur.

Given the multisectoral nature of drowning, a global partnership for drowning prevention should be established in order to serve as a policy and implementation leadership community for the issue of drowning prevention.

In summary, donors and governments must prioritize drowning prevention, and its integration with other public health agendas.

**SECTION 3 CONCLUSION AND** RECOMMENDATIONS

<sup>2</sup> A crèche - also referred to as day care or a day care centre - is a place where young children are cared for during the day, usually while their parents are working.



## INTRODUCTION

There needs to be much more national and international attention focused on drowning, given the limited data available on its true scale and the heavy toll it takes on families, communities and economies.

This report aims to galvanize such attention and action by highlighting how preventable drowning is, and how collaboration across sectors - be it health and rural development, fisheries, maritime or disaster risk management - can save lives.

Section 1 sets out key estimates and risk factors for drowning based on the most recent data available to the World Health Organization (WHO).3 It describes who is most affected, where, and how, and gives an overview of how tackling the drowning burden can be stepped up. Section 2 outlines 10 drowning prevention actions. Section 3 presents conclusions and recommendations.

<sup>3</sup> See Appendix 2 for national death data reported to WHO, and WHO mortality estimates. Note these data are for deaths and do not include serious injury due to drowning (e.g. brain injury resulting from lack of oxygen).



## DROWNING -A NEGLECTED PUBLIC **HEALTH ISSUE**

Relative to its global impact, drowning (fatal and non-fatal) is a vastly neglected area of public health. In 2012, an estimated 372 000 people died from drowning, making it the world's third leading unintentional injury killer.

#### THE FULL SCALE OF THE DROWNING PROBLEM **IS UNKNOWN**

The estimated death toll is all the more alarming because official data categorization methods for drowning exclude intentional drowning deaths (suicide or homicide) and drowning deaths caused by flood disasters and water transport incidents (including those where vessels carrying migrants, refugees and stateless people capsize during so-called irregular transport on water).

Data from high-income countries suggest these categorization methods result in significant underrepresentation of the full drowning toll by up to 50% in some highincome countries.4 Survey data from a number of low- and middle-income countries contrast markedly with WHO estimates - some suggest a level four or five times higher than the WHO estimated drowning rate.5

Other factors obscuring the full scale of global drowning include poor data collection systems, the fact that many drowning victims never reach a medical facility where their death may have been recorded, and the rapid burial of drowning victims (for cultural reasons) that leads to deaths remaining unreported.


The increase in drowning deaths in countries such as Australia, Finland and the USA if deaths recorded under other causes (e.g. water transport incident) were classed as drowning deaths.

Source: Linnan M et al. Child Drowning: Evidence for a newly recognized cause of child mortality in low- and middle-income countries and its prevention. Working Paper 2012-07, Special Series on Child Injury No. 2. Florence, UNICEF Office of Research, 2012.

<sup>39-50%</sup> 

<sup>4</sup> Lunetta P et al. Unintentional drowning in Finland 1970-2000: A populationbased study. International Journal of Epidemiology. 2004;33(5):1053-1063.

<sup>5</sup> Peden M et al, eds. World report on child injury prevention 2008. Geneva: World Health Organization and UNICEF; 2008.



#### **NEGLECT EXTENDS TO** PREVENTION EFFORTS. **POLICY AND RESEARCH**

Poor-quality drowning data have contributed to a neglect of drowning prevention research. While there has been some success globally in focusing attention on drowning prevention, prevention efforts have mainly targeted recreational settings in high-income countries not the day-to-day settings in low- and middle-income countries where the vast majority of drowning occurs, and where action is most urgently needed.

Many successful drowning prevention strategies from high-income country settings are unlikely to be appropriate for low- and middle-income settings, so it is vital that tackling drowning prevention in low- and middle-income countries is done using strategies tailored to the local context.

#### **DROWNING NEEDS TARGETED** ATTENTION LIKE OTHER PUBLIC **HEALTH ISSUES**


The success that targeted attention can bring to tackling public health issues is clear in many low- and middle-income countries, childhood killer diseases have declined dramatically over the past three decades. However, drowning has seen no such decline in Bangladesh, drowning now accounts for 43% of deaths among children aged 1-4 (see Box 1). And in the Matlab area, a subdistrict of Bangladesh with a well-established demographic health surveillance system, this figure exceeds 60% (see Figure 1).

FIGURE 1

#### EMERGENCE OF DROWNING AS THE LEADING KILLER OF CHILDREN AGED 1-4 YEARS, MATLAB, BANGLADESH

ALL CAUSE MORTALITY / 100 000 DROWNING MORTALITY / 100 000 % DROWNING DEATHS 5000 - MORTALITY / 100 000 % DEATHS DUE TO DROWNING — 100% 90% 4000 80% 70% 60% 3000 50% 2000 40% 30% 1000 20% 10% 0% 84 '85 '86 '87 '88 '89 '90 '91 '92 '93 '94 '95 '96 '97 '98 '99 '00 '01 '02 '03 '04 '05 '06 '07 '08 '09 '10 '11 YEAR

### **DROWNING KEY FACTS**





There are approximately 42 **DROWNING DEATHS EVERY HOUR.** every day




The drowning death toll is almost TWO THIRDS that of malnutrition and well OVER HALF that of malaria



**Drowning is** one of the 10 LEADING **CAUSES** OF DEATH for people aged 1-24 years in every region of the world (see Figure 2)



Globally, OVER HALF of all drowning deaths are among those aged **UNDER 25 YEARS** 



**MALES ARE TWICE AS LIKELY** to drown as **females** 



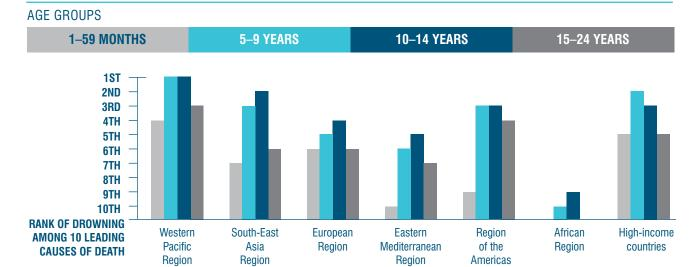
**Drowning rates** in low- and middleincome countries are **OVER THREE TIMES** HIGHER than in high-income countries



**Alcohol use around** water is an **IMPORTANT RISK FACTOR** for drowning in many countries, especially for adolescents and adults<sup>6</sup>

<sup>6</sup> Ahlm K, Saveman B, Björnstig U. Drowning deaths in Sweden with emphasis on the presence of alcohol and drugs - a retrospective study, 1992-2009. BMC Public Health. 2013; Mar 11; 13:216.

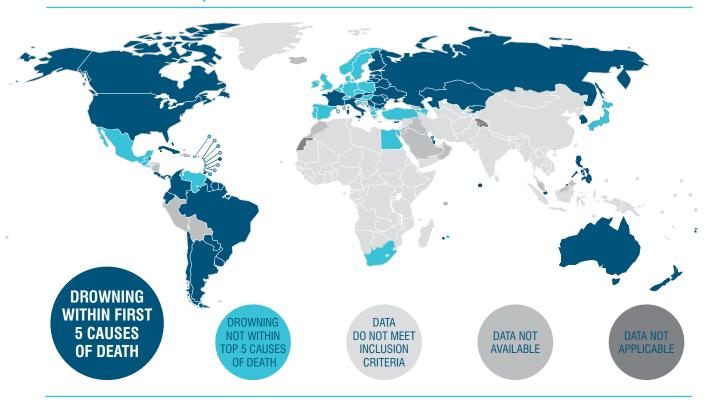
#### **RANK OF DROWNING AMONG 10 LEADING CAUSES OF DEATH** BY REGION AND AGE GROUP



Note: Data for all high-income countries appears as 'High-income countries'. All WHO regions provided show ranking for only the low- and middle-income countries within those regions.

#### FIGURE 3

#### DROWNING AS A LEADING CAUSE OF DEATH AMONG 1-14 YEAR OLDS, SELECTED COUNTRIES





Analysis of mortality data submitted to WHO shows drowning is one of the top five causes of death for people aged 1-14 years for 48 of the 85 countries where data meet inclusion criteria (see Figure 3).7

<sup>7</sup> Mortality data for countries were considered if they met the following criteria: estimated coverage of national deaths of 70% or more; ill-defined causes of death less than 20%; 10 or more deaths in the 1-14 year old age group; and data available from 2007 or later.



Drowning happens in many different ways, and needs a range of prevention strategies to target the biggest risks. The main risk factors are:



Lack of physical barriers between people and water, particularly close to home



Lack of (or inadequate) supervision of young children



**Uncovered or** unprotected water supplies and lack of safe water crossings



**Lack of water safety** awareness and risky behaviour around water, such as swimming alone



Travelling on water, especially on overcrowded or poorly maintained vessels



Flood disasters, whether from extreme rainfall, storm surges, tsunamis or cyclones

#### PEAK DROWNING RATES ARE AMONG CHILDREN

Globally, the highest drowning rates are among children aged 1-4 years, followed by children aged 5-9 years. Worldwide, males are twice as likely to drown as females.

In the Western Pacific Region, children aged 5-14 years die more frequently from drowning than from any other cause, meaning drowning deaths outnumber those caused by road traffic crashes, congenital anomalies, leukaemia, lower respiratory infections, epilepsy, dengue and meningitis (see Figure 2).8

#### CHILDREN'S VULNERABILITY CHANGES **WITH AGE**

- Children aged under 12 months are relatively immobile and entirely dependent on caregivers. They can drown very quickly and in very little water, and in water containers that may not be perceived as risks (for example, in a bucket or a toilet).
- Children who are mobile but too young to recognize danger or to get out of water are at risk, especially in the absence of barriers and capable supervision.
- Adolescents tend to be less supervised and are more likely to engage in risky behaviour around water, including consuming alcohol.

<sup>8</sup> The Convention on the Rights of the Child defines childhood as ending on the 18th birthday, but because health data collection systems typically report data for 5-year age groups, the statistics in this report refer to children as those aged under 19 years. In this report, age ranges are always indicated in tables and figures.

#### DROWNING HITS THE POOR AND MARGINALISED

Regional drowning rates in low- and middleincome countries are up to 3.4 times greater than those in high-income countries (see Figure 4).

Regardless of a country's economic development, drowning often hits the poorest and least-educated people who live in rural settings (especially around water), and communities with the least resources to safely adapt to the risks around them. Drowning rates are also disproportionately high among minority populations in places where overall drowning rates are low, including in high-income countries.9

#### **DROWNING DESTROYS LIVES** AND LIVELIHOODS

Fatal drowning is an abrupt and tragic loss of a loved one - a child, a mother, a father. And when many people drown at once, as in flood disasters, or when a ferry capsizes, entire villages and communities are shattered.

The economic cost of lives lost is also high, and while difficult to quantify globally, national-level estimates for Australia, Canada and the United States of America (USA) range from US\$ 85 million to US\$ 4.1 billion per year.

In high-income countries in particular, those who survive drowning but are left with catastrophic brain damage and disability create a potentially overwhelming challenge of care and financial cost for families. At the same time, lack of adequate medical care in low- and middle-income countries means those surviving but disabled by drowning often do not live long.

FIGURE 4

#### AGE-STANDARDIZED DROWNING DEATHS PER 100 000 POPULATION, BY REGION AND INCOME LEVEL



Note: Data for all high-income countries appears as 'High-income countries'. All WHO regions provided show ranking for only the low- and middle-income countries within those regions.

<sup>9</sup> According to the World report on child injury prevention (2008), in high-income countries there are large differences in fatal drowning rates between population subgroups, with an increased risk of between two and four times for children and young people from racial ethnic minority groups. Suggested explanations include difference in swimming ability and experience in the water, lack of opportunities to learn to swim and lack of supervision in environments where such population groups are at high-risk.



#### WHERE ARE THE RISKS?

#### **Bucket, bathtub, pond or pool:** wherever there is water, there is the threat of drowning

Even in countries with large coastlines such as Australia, Canada, New Zealand and Viet Nam, most drowning happens inland. Whether in a bucket, bathtub, pond or pool, almost all water is a risk for drowning - especially where young children are concerned.

In Bangladesh, a national survey found 80% of drowning among children aged under 5 years happened within 20 metres of the family home - mainly in ponds, followed by ditches and water containers (see Figure 5). Older children and adults drown further away from home, typically in natural water bodies, often while working, travelling or collecting water.

A similar study in the rural community of Kaniyambadi, in Vellore, India, found that nearly 90% of drowning deaths among children aged 1-12 years involved water in a pot, well or pond.10

#### LIVING AROUND WATER

People in low- and middle-income countries interact with water very differently to those in high-income countries, and the general level of economic and social development in low- and middle-income countries means exposure to water is riskier.

#### **■** Collecting water

Just under half the world's population have no access to piped water, meaning water holes, wells or surface water are the only water sources for drinking, washing, cooking and daily household chores.11

#### **Living near water**

Lack of barriers or signs around water hazards such as unsafe crossings, open wells, uncovered manholes and ditches in low- and middle-income countries poses a risk. In low- and middle-income countries, many homes in these settings are on lakes or river banks - some are built over the water - and this, along with poor flood disaster protection, puts local people at greater risk.

#### **Travelling on water**

Daily commuting and journeys made by migrants or asylum seekers often take place on overcrowded and unsafe vessels that lack safety equipment or are operated by personnel not trained to deal with transport incidents or high-seas navigation. Personnel under the influence of alcohol or drugs are also a risk.

#### Working on or around water

Small-scale fishing is estimated to employ around 37 million people worldwide - around 90% are in Asia.12 Reducing drowning risk for these and others who earn their living on or around water requires adequate enforcement of safety standards and equipment, and warning services such as weather alerts.

#### ■ Flood disasters

The number of people exposed to hazards is rising with the increased frequency and severity of flood disasters, and unplanned urbanization. Drowning risks increase with floods, particularly in low- and middleincome countries where people live in flood-prone areas and the ability to warn, evacuate, or protect communities from floods is weak or only just developing. Between 1980 and 2009 there were over 500 000 estimated deaths from floods and 2.8 billion people affected by floods worldwide (excluding tsunamis).

<sup>10</sup> Bose A, George K, Joseph A. Drowning in childhood: a populationbased study. Indian Pediatrics. 2000;37:80-83.

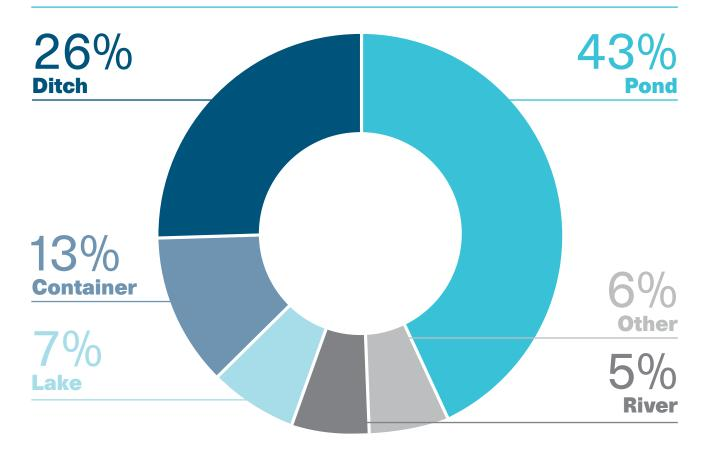
<sup>11</sup> Joint Monitoring Programme (JMP) for Water Supply [online database].  $Geneva: WHO/UNICEF \ (http://www.wssinfo.org/data-estimates/tables/,$ accessed 19 May, 2014).

<sup>12</sup> Small-scale fisheries around the world. FAO Fisheries and Aquaculture Department [website]. Rome: Food and Agriculture Organization (http://www.fao.org/fishery/ssf/world/en, cited 3 April 2014).




FIGURE 5

#### PLACE OF DROWNING OF BANGLADESHI CHILDREN **AGED UNDER 5 YEARS**



Source: Rahman A et al. Analysis of the childhood fatal drowning situation in Bangladesh: exploring prevention measures for low-income countries. Injury Prevention. 2009;15:75-79.



#### WHERE ASSISTANCE IS LIMITED

Rescue and resuscitation must be done immediately at the scene of the incident if it is to be effective, making it highly desirable that the skills to perform rescue and resuscitation of drowning victims are present in as much of the population as possible.

But establishing programmes to instil these skills in low- and middle-income countries requires a certain set of conditions, including generally high education levels, a culture of good Samaritanism and legal protection for those attempting rescue and resuscitation. Lack of these conditions poses a significant obstacle to the establishment and effective function of such programmes in low- and middle-income countries.

Added to this, traditional responses such as forcibly pushing the stomach or rubbing the victim with salt or ashes can cause harm, as they delay or prevent effective cardiopulmonary resuscitation (CPR) as may other cultural or religious beliefs. Transport to a medical facility for further treatment may also be severely limited because of distance or cost.

#### **HOW CAN WE REDUCE** THE THREAT OF DROWNING?

Drowning can be prevented through targeted prevention strategies, improved community infrastructure (water supply, bridges, levees etc.), public awareness, appropriate policies and legislation, and research that refines what is seen as best practice and that identifies new drowning prevention measures.

Strategies such as these have worked in high-income countries and some lowand middle-income countries - scaling up these approaches will bring further gains.

#### ADAPT SUCCESSFUL STRATEGIES FOR **DIFFERENT SETTINGS**

Drowning rates show long-term declines in high-income countries. Some of these reductions are likely the result of the provision of piped water, reduced exposure to open water, and better literacy and economic development, but other factors such as safety standards, policies and legislation have also played a role. Measures readily achievable in low-income settings include:



**Reduced exposure** to water hazards through strategic use of barriers



Comprehensive boating regulations and enforcement



Close and capable adult supervision for young children



Signage and designation of hazardous water bodies



Improved swimming and water safety skills



Timely rescue and resuscitation by a trained bystander or lifesaver through mouth-to-mouth resuscitation and chest compression when needed



**Requirements for** use of personal flotation devices (PFDs, see Box 2)



Supervision of recreational swimming areas



BOX 2

#### **PERSONAL FLOTATION DEVICES** (PFDS)

The term 'personal flotation device' (PFD) covers flotation devices such as lifejackets, as well as buoyancy devices designed to keep the wearer afloat (but that do not meet the higher performance requirements for lifejackets, which are designed to prevent drowning at sea). PFDs are considered appropriate for use by children, recreational boaters and water-sports participants undertaking activities in calm waters, close to the shore or close to help from rescuers.

Some governments require all recreational vessels to carry one wearable PFD (of a specified type) for each person on board but authorities and water safety bodies generally advocate that PFDs be worn by boaters to protect against unexpected entry into the water. The findings of a recent study of United States Coast Guard records comparing risk of drowning death for PFD wearers and non-wearers indicated that 50% of recreational boating drowning

deaths may be prevented by wearing an appropriate PFD. Two Australian states have introduced regulations mandating PFD wearing for recreational boaters. A before-after observational study of the effectiveness of these in one state found the regulations were associated with a significant increase (from 22% to 63%) in PFD wearing. A subsequent study found the regulations were effective in reducing drowning deaths among all recreational boaters, to 59 recreational boating drowning deaths occurring in the six-year pre-legislation period compared to 16 in the 5-year postlegislation period.

flotation device (PFD) use by boaters in small power recreational vessels: A before-after observational study conducted in Victoria, Australia. Injury Prevention. 2014; 2 June. doi:10.1136/injuryprev-2014-041170.

personal flotation device (PFD) wearing regulations in reducing drowning deaths among recreational boaters in Victoria, Australia. Injury Prevention. 2014; 23 June. doi: 10.1136/injuryprev-2014-041169.

### BUILD ON SUCCESSES IN LOW- AND MIDDLE-INCOME COUNTRIES

There is increasing evidence of effective drowning prevention programmes in lowand middle-income countries. The SwimSafe programme - a regional, basic swim skills training programme operating in Bangladesh, Thailand and Viet Nam - is one example of this. A study of SwimSafe Bangladesh demonstrated a significant reduction in drowning following basic swimming and water safety training for children aged 4-12 years and the establishment of child care centres for children aged 1-5 years (see page 22). Initial cost-effectiveness of these strategies, individually and combined, compare favourably with other interventions to reduce child mortality.

## INTEGRATE DROWNING PREVENTION INTO THE LOCAL SETTING

Understanding the way communities live around water is critical to developing and implementing effective drowning prevention programmes and policies (see Box 3). This is particularly important in low- and middle-income settings, where many livelihoods depend on water, where there are fewer (and often less-safe) water crossings and bridges, and where there is a heavy dependence on boats and ferries – making everyday life riskier than in high-income settings.

#### MAKE DROWNING PREVENTION PART OF A MULTISECTORAL APPROACH

A wide range of sectors influence drowning risk, including fisheries, maritime transport, disaster risk management, health, and rural development. Because of this, it is important that drowning prevention programmes and activities are multisectoral. Coordination across sectors can be of particular benefit in low- and middle-income countries, where doing more to prevent drowning will likely require efforts across a range of sectors.

#### BOX 3

## WORKING WITH THE COMMUNITY TO PREVENT DROWNING, THE PHILIPPINES

A drowning prevention pilot project in Lucao village, Dagupan City, Philippines, engaged villagers in researching and choosing suitable drowning prevention measures. The project – culturally appropriate and site-specific – identified local risks by reviewing drowning mortality records, holding key informant interviews, focus group discussions and community 'walk-throughs'.

Risk factors identified were proximity to bodies of water without barriers, inadequate child supervision, lack of information and awareness of prevention strategies and lack of drowning prevention programmes. The measures implemented through the community's newly developed drowning prevention committee included community education sessions, redesigning community wells, developing playpens, using barriers around water and training community workers to deliver safety messages and teach people CPR.

Source: Guevarra JP, Franklin RC, Basilio JA, Orbillo LL, Go JJ. Child drowning prevention in the Philippines: the beginning of a conversation. International Journal of Injury Control and Safety Promotion. doi: 10.1080/17457300.2014.912235



# TEN ACTIONS TO PREVENT DROWNING

The 10 actions outlined in this section are based on available evidence and are deemed to be effective, feasible and scalable. Complementary measures such as drawing on best-practice models, using social media and communication to raise public awareness, and adapting interventions to suit local contexts (for example, making barriers from locally sourced materials) are important in ensuring these strategies are effectively implemented.

In addition, in resource-poor settings where educational levels are low, it is important to understand how people perceive drowning before introducing interventions, including what local people see as the cause of drowning and appropriate ways to treat and prevent it. Findings should guide how actions are implemented.

Our 10 actions fall into three categories:

## COMMUNITY-BASED ACTION

Install barriers controlling access to water

2 1

Provide safe places (for example, a crèche) away from water for pre-school children, with capable child care 3



Teach school-age children basic swimming, water safety and safe rescue skills

4



Train bystanders in safe rescue and resuscitation

5



Strengthen public awareness and highlight the vulnerability of children

## **EFFECTIVE POLICIES LEGISLATION**



Set and enforce safe boating, shipping and ferry regulations



**Build resilience** and manage flood risks and other hazards locally and nationally



**Coordinate drowning** prevention efforts with those of other sectors and agendas



Develop a national water safety plan

## **FURTHER RESEARCH**



**Address priority** research questions with well-designed studies

### **COMMUNITY-BASED ACTION**





#### **INSTALL BARRIERS CONTROLLING ACCESS** TO WATER

Placing barriers strategically so access to water hazards is limited or more tightly controlled reduces exposure and drowning risk. While seemingly a straightforward task, care must be taken to ensure barriers are practical, sustainable, and create no further risk by their use.

Barrier approaches to prevent drowning include:

- covering wells and cisterns (water tanks). The use of a pump (manual, electrical or other) helps keep the water source covered while water is drawn.
- using doorway barriers and playpens.13 The use of barriers should not replace the care or attention of a capable, supervising adult, or run the risk of the child being trapped.
- fencing swimming pools with four-sided, child-resistant fences and self-closing gates with safety latches.
- legislating for the implementation and enforcement of policies, standards and building codes to support these measures.

<sup>13</sup> A playpen is a portable, four-sided enclosure in which a baby or young child can be safely placed without constant supervision.





#### PROVIDE SAFE PLACES FOR **PRE-SCHOOL CHILDREN** WITH CAPABLE CHILD CARE

Community-based, supervised child care for pre-school children can reduce drowning risk and has other proven health benefits.

Supervised child care programmes have been established at village level in a number of low- and middle-income countries. In southern India, such programmes (known locally as balwadis) have been suggested by local populations as effective responses to prevent drowning associated with lapses in supervision.14 In Cambodia, village-based child care programmes for pre-school children have also been established to prevent drowning.

A village-based child care programme studied extensively in relation to drowning prevention took place across three rural regions in Bangladesh.<sup>15</sup> Here, village-based child-carers were trained in child safety, supervision and early childhood development, and a maximum ratio of 25 children per supervising adult and assistant was set. Child care was made available for pre-school children from 9am-1pm - the period when drowning was most likely to occur - and included early childhood development activities and early learning, supplementary nutrition and health and hygiene awareness (such as hand washing and latrine use).

This child care programme (known locally as anchal) was associated with a significant reduction in drowning, and in terms of costeffectiveness compared favourably with other child survival strategies such as oral rehydration therapy. An additional and powerful rationale for expanding village-based child care programmes such as this is that their benefits (potentially lifelong) extend to many health areas, including the well-known advantages of child care for early childhood development, and the prevention of other child injuries and infections.

Such efforts should be systematically implemented and monitored in order to identify best practices, with a particular focus on identifying how these can be brought to scale in low- and middle-income countries.

<sup>14</sup> Isaac R et al. Community perception of child drowning in South India: a qualitative study. Annals of Tropical Paediatrics. 2007;27(3):225-229. doi:10.1179/146532807x220343.

<sup>15</sup> Rahman F. Bose S. Linnan M et al. Cost-Effectiveness of an injury anddrowning prevention program in Bangladesh. Pediatrics. 2012 Dec; 130(6):e1621-8.







### TEACH SCHOOL-AGE CHILDREN BASIC SWIMMING, **WATER SAFETY AND** SAFE RESCUE SKILLS

Studies of programmes in Australia, Bangladesh, China, Thailand, the United States and Viet Nam show that teaching children basic swimming, water safety and safe rescue skills reduces drowning. Based on this knowledge, systematic and carefully monitored replication of such programmes will help clarify best practice.

Most recently, a study was made of almost 80,000 children aged 4-12 years who completed the SwimSafe programme in Bangladesh. SwimSafe is a structured programme that requires children to learn 21 steps of swimming skills, typically over 14 days.<sup>16</sup> The training dramatically reduced the likelihood of drowning, and was shown to be very cost-effective under the WHO-CHOICE criteria, meaning this intervention compares very favourably with other child survival interventions.

To replicate these results in other resource-poor settings with high drowning risk, such programmes should include the following:

### 1. A structured, safety-tested curriculum.

The SwimSafe curriculum<sup>17</sup> developed from local studies (in Bangladesh, Thailand and Viet Nam) of how children acquire swimming skills in each setting. These were then ranked for safety and effectiveness. Following this, best practices were adapted in line with established swim training curricula. These include identifying children with conditions (e.g. seizures or respiratory disorders) that may place them at increased risk of drowning during swim skills training, and ensuring these are dealt with appropriately. The objective is a safe, structured curriculum adapted to the local population and context.

- 2. A safe training environment. Physically demarcated areas in village ponds with submerged platforms or above-ground, transportable pools filled with fresh water to a controllable depth are examples of training environments adapted to local settings. These provide safe areas where children can be actively supervised while they learn.
- 3. Trained instructors. Programmes must be established in safe and controlled environments with trained instructors who are well versed in the curriculum, its training methods and what is expected of them in relation to supervision.
- 4. Student-instructor ratios established for safety. These should be appropriate for the skill level and water conditions, with due consideration for the safety of all taking part.

Underlying these prerequisites for teaching children to swim is a heavy emphasis on safety. Curricula, training environment, screening and student selection, instructors and studentinstructor ratios all need to be seen as part of an overall risk management system. Training children to swim is an inherently dangerous process, and swim skills training should be approached as a public health intervention where safety should be demonstrated and constantly monitored.

<sup>16</sup> Rahman F, Bose S, Linnan M et al. Cost-Effectiveness of an injury and drowning prevention program in Bangladesh. Pediatrics. 2012 Dec; 130(6):e1621-8.

<sup>17</sup> See www.swimsafe.org.



TRAIN BYSTANDERS IN SAFE RESCUE AND RESUSCITATION

### SAFE RESCUE

Some rescue attempts end with the rescuer fatally drowning, either because they could not swim well or were not aware of simple, safe rescue techniques that avoid entering the water, such as using a rod or pole, throwing a rope, lifebuoy or improvised life-line such as a garden hose.

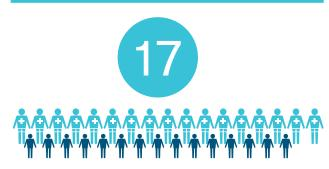
But rescue can be done safely, and bystanders' actions can make a critical difference.18 Given the importance of removing the drowning person from the water immediately, and the principle that rescuers must not put themselves at risk, awareness of safe rescue techniques should be a focus of community-based awareness raising, and part of learn-to-swim programmes.

The International Life Saving Federation (ILS) provides technical guidance on how these skills should be taught and assessed, recommending that basic aquatic survival skills training includes the ability to "rescue and be rescued by extending or grasping a rescue aid (for example a pole, bottle, rope etc.) and be guided to safety over a distance (i.e. 3 to 5 metres)". Successful programmes promoting skills such as these have been carried out by the ILS and others, including (over many years) the Herald Sun programme in Victoria, Australia, Red Cross Societies in a range of countries and the YMCA programmes in the United States.

### RESUSCITATION

There is strong evidence that CPR - meaning both chest compression and mouth-to-mouth resuscitation - is the only way to prevent death when a drowning victim has no pulse and is not breathing (see Box 4). Survival improves when appropriate resuscitation is performed as soon as submersion is over, although survivors may have severe neurological damage if there has been a prolonged stoppage of the heart and breathing.19,20

A simplified method of CPR that involves chest compressions only (i.e. no mouth-to-mouth resuscitation) has been promoted for untrained first aiders witnessing cardiac arrests, but it is important to note that this so-called hands-only CPR is not appropriate for drowning victims who have no pulse and are not breathing. An ILS statement on this issue draws attention to the role played by lack of oxygen in relation to heart stoppage caused by drowning, and a recent review has outlined more areas where the approach to CPR for drowning victims is different to that for cases of cardiac arrest.21



The number of rescuers fatally drowned in 15 incidents in Australia (2002–2007) trying to rescue a drowning child. In 93% of these incidents, the child survived.


Source: Franklin R. Pearn J. Drowning for love: the aquatic victim-insteadof-rescuer syndrome: drowning fatalities involving those attempting to rescue a child. Journal of Paediatrics and Child Health. 2011;47(1-2)44-7.

<sup>18</sup> Venema A, Groothoff J, Bierens J. The role of bystanders during rescue and resuscitation of drowning victims. Resuscitation. 2010 Apr;81(4):434-9. doi: 10.1016/j.resuscitation.2010.01.005. Epub 2010 Feb 10.

<sup>19</sup> Szpilman D, Soares M. In-water resuscitation - is it worthwhile? Resuscitation. 2004 Oct;63(1):25-31.

<sup>20</sup> Drowning resuscitation requires another state of mind. Bierens J, Warner, DS. Resuscitation. Volume 84, Issue 11, 1467-1469.

<sup>21</sup> Szpilman D, Bierens J, Handley A, Orlowski J. Drowning. New England Journal of Medicine. 2012;366(22):2102-2110.





### STRENGTHEN PUBLIC ARENESS AND HIGHLIGHT THE VULNERABILITY OF CHILDREN

Governments and communities in many high-income countries and some low- and middle-income countries have made progress on drowning prevention. For those yet to gain the necessary momentum to engage with the issue in a targeted way there are many rapid gains to be had. Creating public awareness is a powerful tool for achieving this.

Public awareness is most effective when it is:

- directed at specific risk factors, such as ensuring adult supervision of young children or reducing exposure to water hazards;
- coordinated with practical interventions such as community child care, basic swimming lessons, and low-cost protective items such as well covers and playpens;
- linked to strengthened enforcement of regulations.

Lifesaving societies, injury prevention committees and other nongovernmental organizations (NGOs) can be very active in strengthening public awareness. The ILS has played a critical role in leading and supporting the work of national and international organizations (including members and non-members of the ILS) engaged in drowning prevention. In many countries Red Cross societies have played an important role. Collectively, these entities have educated communities on the dangers of, and ways to avoid, drowning. Long-term declines in drowning in a number of countries are associated with the establishment and community actions of lifesaving societies.

### **ENSURE RISKS TO CHILDREN ARE UNDERSTOOD AND ADDRESSED**

A national water safety plan (see page 36) can enable NGOs to work with the education system to deliver water safety programmes to school-age children. Such a strategy can also support the work of advocacy organizations to ensure parents and caregivers are aware of drowning risks for children, and take preventative steps.

### SIGNPOST DANGEROUS AREAS AND PRE-POSITION RESCUE EQUIPMENT

Ensuring adequate signage to draw attention to hazards such as riptides,22 waterfalls and fast currents is another important aspect of raising public awareness of drowning risks. In addition, lifebuoys can be placed in locations where there is a known drowning risk, acting both as a visual alert for the nearby risk, and as a potential life saver. Instructions on how to deploy any lifebuoys in hazard areas should be clear and simple.

### **GET THE MEDIA ON BOARD**

Social marketing and media training for journalists on the public health aspects of drowning greatly increase the reach and effectiveness of public awareness efforts (see Box 5). Such efforts should target the main risk factors, risk groups and prevention strategies relevant to each setting.

<sup>22</sup> A riptide is a strong current caused by tidal flow in confined areas such as inlets that may present a hazard to swimmers and boaters.

### 'TURN AROUND, DON'T DROWN': PUBLIC AWARENESS IN TEXAS, USA

The United States' National Weather Service (NWS) reports that 80% of flood-related deaths in southern Texas result from driving through low-water crossings, walking along banks of flooded areas or playing in floodwater. More than half of flood fatalities result from automobiles being swept downstream.

To deter drivers and walkers from using flooded crossings and paths, staff at NWS launched the 'Turn around, don't drown' campaign in 2003, in partnership with the Federal Alliance for Safe Homes and the Texas Division of Emergency Management. Leaflets, posters and bumper stickers were provided and a website was developed. In May 2005 the campaign expanded across Texas. Billboards carried the flood safety message, and in the city of San Antonio, bumper stickers on police, fire and city vehicles displayed the slogan. The message was also spread through local media via public service announcements, distribution of bumper stickers by the Texas Floodplain Management Association, animated presentations and informative FLASH flood safety flash cards.



### **EFFECTIVE POLICIES** AND LEGISLATION



### SET AND ENFORCE SAFE **BOATING, SHIPPING AND** FERRY REGULATIONS

People travel on water every day using a wide range of watercraft - passenger ferries, commercial freighters and smaller recreational boats.

All water travel poses a drowning risk, but while ferry incidents often make the headlines, drowning deaths related to small boats rarely do.

Data from countries such as Australia, Canada, Germany, Finland and the United States suggest the number of deaths related to small boat<sup>23</sup> incidents forms a significant proportion of all drowning fatalities.

Enforcement of safety regulations for ferries and boats is therefore essential for all countries to reduce drowning deaths. Many countries have signed up to International Maritime Organization (IMO) rules (see Box 6), and base their own domestic regulations and standards on them, but their success depends on how well rules are enforced.

### **REGULATING PASSENGER FERRIES**

Any transport incident involving a passenger ferry can result in many deaths. Ferry safety is improved by establishing systems that reliably ensure:

- the vessel is seaworthy and in good condition;
- there are enough accessible PFDs on board to meet the vessel's passenger capacity;
- the captain has the necessary skills and competence to command the vessel;
- evacuation plans are established and rehearsed by the crew;
- appropriate travel routes and rules are adhered to, avoiding the chance of collision;
- maximum capacity is well documented, and overcrowding and overloading are avoided:
- travel is restricted in poor weather and small boats are not used on the high seas.

<sup>23</sup> There is no consistent definition of a small boat - most jurisdictions consider this to be boats up to 5-8 metres in length.



BOX 6

### **ACTION PLAN ADOPTED** FOR EAST ASIA DOMESTIC FERRY SAFETY, 2011

Some low- and middle-income countries have adequate regulations but lack effective enforcement. The international ferry industry (Interferry) and the International Maritime Organization have partnered since 2006 to assist low- and middle-income countries to improve ferry safety with a 10-year action plan.

A detailed action plan addressing ferry safety in East Asia was agreed upon by participants in a forum organized by the International Maritime Organization in 2011. Attended by delegates from several governments as well as Interferry, the Regional Forum on Domestic Ferry Safety adopted an eight-point plan which, among other things, calls on governments to assist ship owners and operators to provide fit-for-purpose vessels that comply with national rules and regulations, and to support and monitor ships' masters and operators to ensure that safety obligations are properly met.

It also called for governments to designate relevant focal points to participate in regular dialogue with, and to share relevant data among, all those with an interest in domestic ferry safety. This will help identify critical issues that lead to incidents and casualties with a focus on formulating effective solutions.

### **REGULATING SMALL BOATS**

The majority of deaths in incidents involving some form of watercraft occur not in transport incidents involving large vessels, but rather in fishing, recreational and small transport vessels.

Regulation of safety measures for small boats includes:

- carrying out regular maintenance of boats;
- avoiding overloading with passengers or goods;
- setting an estimated departure, return and travel route;
- setting and enforcing blood alcohol concentration limits for operators;
- ensuring boats carry:
  - approved PFDs for all on board, to be worn at all times;
  - a communication device, for example, a mobile phone, VHF radio or an emergency position indicating radio beacon;
  - a bucket with a line attached to remove water;
  - an anchor with a cable;
  - a waterproof torch or lantern;
  - a set of paddles or oars.

### MULTILATERAL AND REGIONAL COOPERATION FOR SO-CALLED IRREGULAR MOVEMENTS ON WATERCRAFT

Migrants, refugees and asylum seekers looking for opportunities and sometimes safety elsewhere often take to the world's oceans and seas in what are called irregular movements – this means unauthorised travel and it frequently ends in tragedy.

The Office of the United Nations High Commissioner for Refugees (UNHCR) is due to hold a Commissioner's Dialogue on a UNHCR initiative for protection at sea in December 2014. A central objective of the dialogue and of the initiative itself is to limit loss of life in these situations. This in turn calls for greater harmonization and regulation of procedures such as maritime search and rescue (see Box 7).

### BOX 7

### DROWNING AND REFUGEES, ASYLUM SEEKERS AND STATELESS PEOPLE

Refugees, asylum seekers and stateless people in search of protection often use overcrowded and unsafe vessels to reach safety.

According to UNHCR, limiting the loss of life of migrants, refugees and asylum seekers who take to the sea in unseaworthy vessels calls for:

- effective national and regional search and rescue capacities;
- strengthened cooperation systems (particularly for international situations);
- policies to remove disincentives for commercial vessels to rescue those in peril;
- shared understanding of safe places where those rescued can disembark;
- possible application of approaches as laid out in the IMO's International Convention on Maritime Search and Rescue, and the International Convention on Safety of Life at Sea.





### **BUILD RESILIENCE AND** MANAGE FLOOD RISKS AND OTHER HAZARDS LOCALLY AND NATIONALLY

Drowning is the leading cause of death in flood disasters and such events (see Box 8) are becoming more frequent - a trend that is projected to continue.24

But despite the increasing frequency of flood disasters, in some regions deaths due to sudden floods and cyclones have declined. This is thought to be the result of improvements in development conditions in low- and middleincome countries, and in early warning, disaster preparedness and response.

### PREVENTING DROWNING THROUGH **DISASTER RISK MANAGEMENT**

Flood risk management has evolved considerably over recent years. A major policy shift has been towards integrated approaches to flood risks and the notion of living with floods, where floodplains and watersheds are restored and maintained and - for example in urban areas flooding is managed through infrastructure such as levees, dams and canals. Rapid flooding poses the biggest drowning risk and local populations can be prepared and better protected from this risk through:

disaster preparedness plans with strong community awareness and education. It is critical that local communities are involved in disaster preparedness planning, and that the plan enhances their awareness and understanding of the local flood risk reduction strategy, including what it means for them in terms of early warning, improved drainage, ecosystem management, investments in local infrastructure, insurance schemes and agricultural and land use planning.25

### effective early warning systems.

These depend on a clear understanding of the at-risk population, and can prevent drowning by monitoring hazards and speedily disseminating flood warnings to vulnerable people, making sure they know what to do if a warning is issued (for example, evacuate to high ground or a designated centre).

- land use planning. This must ensure that shelter, housing, hospitals and other critical infrastructure are not located in flood-prone or coastal areas at risk of storm surge or tsunami, and that buildings are designed to reduce the risk of damage caused by floods. Levees separating water channels from flood plains protect against drowning in populated areas (though if damaged, they may contribute to flooding). In coastal cities such as Ho Chi Minh and Amsterdam, extensive levee systems protect against flooding but require regular maintenance.
- preserving forests, wetlands and washlands (land sometimes flooded by a river or stream). This helps retain natural water storage capacity, which may help prevent floods and drowning fatalities.
- water safety awareness and basic swimming skills. These may reduce drowning risks during floods in high-risk communities. Disaster preparedness should include raising community awareness about these skills.

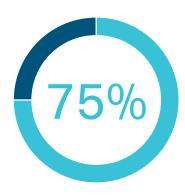
Additional actions are needed to prevent drowning in floods, and further research is needed to identify the best measures to address different vulnerable populations.

<sup>24</sup> IPCC. Managing the risks of extreme events and disasters to advance climate change adaptation. A special report of working groups I and II of the Intergovernmental Panel on Climate Change. Field CB et al, editors. Cambridge: Cambridge University Press; 2012.

<sup>25</sup> WWAP (World Water Assessment Programme), Managing Water under Uncertainty and Risk (chapter 4): The United Nations World Water Development Report 4. Paris: UNESCO; 2012.

### FLOOD HAZARDS ARE OF FOUR MAIN TYPES

- Coastal floods including high tides and storm surge floods where water is pushed onto dry land by onshore winds, storms and cyclones.
- **Tsunamis** where large volumes of water are displaced onto land, usually following underwater seismic activity.
- **River floods** in a watercourse due to intense or persistent rain over large areas.
- Flash floods rapid flooding of low-lying areas, at the base of hills or in dry river beds, following heavy rain or collapse of a structure withholding water, for example a dam.



The percentage of flood deaths caused by drowning – though these are not categorized as drowning deaths in official statistics.

Source: Doocy S, Daniels A, Murray S, Kirsch TD. The human impact of floods: a historical review of events 1980-2009 and systematic literature review. PLOS Currents Disasters. 2013; Apr 16. Edition 1.





### COORDINATE DROWNING PREVENTION EFFORTS WITH THOSE OF OTHER SECTORS AND AGENDAS

Drowning is a multisectoral issue. There is much to be gained from increased coordination and collaboration across the sectors that shape drowning risk, from fisheries to maritime transport, and from disaster risk management to health, education and rural development.

For example, a major water, sanitation and health agenda is to increase the number of people worldwide who access drinking-water from sources protected from outside contamination. An additional benefit of protected water sources - though one rarely cited in support of such programmes - is that people using them are less likely to drown in them than they are if using surface water or open wells. Similarly, controlling water-borne diseases by draining or filling in unwanted ditches, waterholes or ponds also reduces exposure to drowning risks.

Also, there are instances where the objectives of drowning prevention may benefit those of other agendas - for example, the construction of safe bridges and fords (shallow parts of rivers or streams where people can wade or drive across) reduces drowning risk, but it also improves access for transport and trade.

Development agencies support much of this work, and though they may rarely consider drowning prevention as a specific goal in its own right, they are potentially important champions for it. For example, irrigation canals designed to boost local food production by making barren land fertile can be made safe as they pass near villages by ensuring local people can cross them safely without the risk of falling in.

Drowning risks can be managed and ultimately reduced if approaches to development are more integrated (see Box 9), and take into consideration potential impacts on drowning risk.



BOX 9

### **WORKING TOGETHER TO PREVENT DROWNING AND DISEASE, CAMBODIA**

A WHO drowning prevention programme in Kampong Chhnang Province, Cambodia, targeted the population living on and around the Tonle Sap and Mekong Rivers, and who were at high risk of drowning. As this same population is also at risk of many water-borne diseases, water, sanitation and health measures were carried out alongside the drowning prevention activities to address both sets of issues.

Elements of the programme included the piloting of a day care centre run by care givers specially trained in child care, hygiene and child health; materials to build safety barriers in the homes of over 1200 families; covering water hazards; and using PFDs for small children when in boats.

In addition, the village health support group and commune council members promoted awareness of drowning in the community, and data collection on drowning in their respective communes.



### **DEVELOP A NATIONAL** WATER SAFETY PLAN

All countries can benefit from a national water safety plan. Whether it is a single, unified plan or one comprising several separate plans implemented by concerned parties such as the maritime, health or fisheries sectors, or the lifesaving community itself, collaboration across sectors is essential.

There are currently a range of countries with water safety plans, including Australia (see Box 10), the Philippines and Viet Nam. There is no one-size-fits-all plan, and resources and commitment for creating such a plan will vary from country to country (not least on the basis of each country's drowning problem), but certain elements are universal: success of the plan will depend on winning stakeholders' support, clearly defining objectives and actions, and monitoring progress (see Figure 6).

Any national water safety plan should aim to:

- raise awareness of safety around water and the importance of drowning prevention;
- build consensus around solutions and develop a coherent, effective response involving all relevant partners;
- provide strategic direction and a framework to guide multisectoral efforts to prevent drowning;
- monitor action, including obtaining better data and reporting on drowning and prevention.

### FIGURE 6

### **ESSENTIAL STEPS FOR DEVELOPING A NATIONAL** WATER SAFETY PLAN

### STRATEGIC PRINCIPLES

- Appropriate targets
- Coordinated and integrated
- Evidence-based
- Data driven
- Continually monitored

**STEP** Assess the drowning

situation and raise awareness. If needed, establish data collection systems ensuring data on drowning is accurate, timely and inclusive.

**STEP** Engage stakeholders and identify leadership.

**STEP** Agree upon a vision and principles of the stategy, and define its goals.

**STEP** Set objectives and select evidence-based drowning prevention strategies to be implemented.

STEP Establish priorities, responsibilities and coordination mechanisms and define resource needs.

**STEP** Obtain stakeholder and government approval.

**STEP** Implement, monitor and revise strategy and targets as necessary.

### NATIONAL WATER SAFETY STRATEGY, AUSTRALIA

The Australian Water Safety Strategy 2012–2015 aims to halve the country's drowning deaths by 2020 by targeting three priority areas and 10 associated goals.

Supported by the Australian government, the Australian Water Safety Council\* leads, facilitates and promotes the strategy (drawn up in collaboration with water safety agencies, government and other groups with an interest in preventing drowning) through its extensive community network. The strategy's priorities and goals are:

### PRIORITY AREA 1 TAKING A LIFE STAGES APPROACH

- Reduce drowning deaths in children aged
   0-14 years
- Reduce drowning deaths in young people aged 15-24 years
- **3.** Reduce drowning deaths in people aged over 55 years

### PRIORITY AREA 2 TARGETING HIGH-RISK LOCATIONS

- **4.** Reduce drowning deaths in inland waterways
- **5.** Reduce surf beach drowning deaths
- **6.** Reduce drowning deaths by strengthening the aquatic industry

### PRIORITY AREA 3 FOCUSING ON KEY DROWNING CHALLENGES

- 7. Reduce alcohol and drug-related drowning deaths
- **8.** Reduce drowning deaths attributed to watercraft and recreational aquatic activities
- **9.** Reduce drowning deaths in high-risk populations
- **10.** Reduce the impact of disaster and extreme weather on drowning deaths

Australia (SLSA); Australian Council for Teachers of Swimming and Water Safety (AUSTSWIM); members also include the Australian Leisure Facilities Association (ALFA); Australian National Sportfishing Association; Australian Swim Coaches and Teachers Association; Divers Alert Network (DAN); Farmsafe; KidSafe; Surfing Australia; Swimming Australia.





The number of people set to benefit from implementation research\* assessing the largescale effectiveness of two childhood drowning prevention interventions (playpens and crèches) in rural Bangladesh.



### **FURTHER RESEARCH**



**ADDRESS PRIORITY RESEARCH QUESTIONS** WITH WELL-DESIGNED **STUDIES** 

Further research can do much to clarify key issues and should be actively supported.

Drowning is a leading and preventable killer that has been largely overlooked, and there are a number of areas where further research is urgently needed. Key areas and potentially innovative interventions that should be on the global drowning research and development agenda include:

- 1. Improving drowning data in countries to understand the full extent and circumstances of drowning, to target interventions and evaluate their effectiveness:
- 2. Improving understanding of swim skills training as a public health approach. This includes:
  - characterizing determinants of swim skills protection across different drowning risk environments;
  - determining what types of risk management protocols - including identifying children with conditions that put them at increased risk of drowning during swim skills training are best suited to low- and middleincome countries in order to ensure that children are safely trained;
  - determining best practices for training of trainers and identifying suitability of teachers and other community members to serve as swim skills instructors;

- characterizing the most effective models to provide swim skills training, including through integration within primary school curricula.
- 3. Improving understanding of the contextual features that impact drowning programme effectiveness, including cultural barriers to CPR and acquisition of swimming skills, supervision of children, risk taking, enforcement of legislation and alcohol;
- 4. Improved understanding of effectiveness for a number of potential interventions, including:
  - providing PFDs to children to enhance safe access to school in high-risk locations and to people engaged in fishing or water transport;
  - establishing systems for sending text messages to mobile phones to provide early warnings of approaching cyclones, storm surges or tsunamis;
  - determining best practices in teaching safe rescue and resuscitation to potential bystander rescuers in lowand middle-income countries.
- 5. Demonstrating scalability and sustainability for effective drowning prevention measures.

Well-designed studies in these areas would do much to increase and refine our knowledge of practical solutions in locations where the burden is highest. More frequent use of cost data in the context of research involving interventions will allow for better understanding of cost-effectiveness. In turn this can help build the case for prioritizing drowning prevention, and prioritizing different drowning prevention strategies themselves. Finally, a mechanism that facilitates sharing of key findings and ideas among researchers, and prioritization of research studies will do much to ensure that resources are used effectively.



### CONCLUSION AND RECOMMENDATIONS

### TIME TO ACT ON A PREVENTABLE KILLER

Drowning is a leading global killer, particularly among children and young adults. It is preventable but neglected relative to its impact on families, communities and livelihoods.

This report has presented the evidence for a range of proven interventions to prevent drowning that can be implemented at household, community or national level in many of the low- and middle-income settings where they are most needed.

These interventions range from teaching basic swim skills to installing barriers around water, and from providing safe spaces for children such as crèches to learning about safe rescue. Tailored to individual settings and risk groups, countries should also take steps to improve data on drowning mortality and morbidity, and establish a national water safety plan. Such plans can catalyse support and action to reduce drowning deaths, and provide a framework under which multisectoral efforts can be coordinated to carry out these actions.

### **DROWNING IS** A MULTISECTORAL ISSUE

Drowning prevention has much in common with other public health agendas including safe water supply, rural development, disaster risk management and child health. More must be done to maximize these synergies - for example, village-based day care for pre-school children not only provides the early child development benefits associated with day care but also prevents drowning. Likewise, drowning risks could become a more clearly stated consideration of disaster risk management efforts in settings where flood disasters occur.

Given the multisectoral nature of drowning, a global partnership for drowning prevention should be established, serving as a policy and implementation leadership community for the issue of drowning prevention.

In summary, donors, development agencies, governments in high-burden drowning settings and the research and policy communities must prioritize drowning prevention and its integration with other public health agendas.

The fact that drowning has been largely overlooked to date means there are many low-hanging fruit that can provide quick gains in drowning prevention.

Now is the time to act.

### RECOMMENDATIONS



All countries should implement proven drowning prevention strategies, tailored to their own circumstances and risk groups

As young children are so frequently the victims of drowning, emphasis should be placed on provision of safe places for pre-school children with close, capable adult supervision, placement of barriers between children and water hazards, and teaching basic swimming, water safety and safe rescue skills to primary school children.

Governments in countries with a high drowning burden must also engage with donors, NGOs, academia and relevant UN agencies (including WHO) to ensure that progress on drowning prevention is effective and sustainable. This includes the continued search for best practices and cost-effective solutions.



### All countries should take steps to improve data about drowning

Drowning prevention strategies require data collection on drowning rates and the circumstances surrounding the drowning (in some countries it may be necessary to include establishing a system to collect data about the drowning of migrants, refugees and stateless people during so-called irregular travel or migration). Once interventions are

implemented, data are also needed to monitor and evaluate how well strategies perform.

Countries should implement death registration and/or increase coverage to close to 100% of deaths, including in rural areas, and code deaths using International Classification of Disease (ICD-10) rules. For settings where it will take time to achieve a fully functioning vital registration system, sample vital registration using verbal autopsy in surveys and censuses can be performed. These should use the WHO verbal autopsy instrument that covers drowning. Consideration can also be given to establishing fatal injury surveillance systems in mortuaries and hospitals following WHO guidance.



### All countries should aim to develop a national water safety plan

The plan should be broadly in line with the description of the national plan given in this report (page 36) and may draw inspiration from the national plans referenced in Appendix 1 (see pages 47-48). The national plan should also include the human and financial resources to implement it. The plan should set appropriate targets relevant to the drowning situation in each country, and outline the evidence-based mechanisms that will be used to achieve those targets.

The national plan should be developed either in a process that involves a review of legislation and standards governing water safety and boating regulations and flood disaster risk management measures, or if the strategy already exists, these issues should be reviewed as part of a regular and recurring progress review. Action should be taken to implement enforcement campaigns to ensure the safety of those working or travelling on or around water.



### A global partnership for drowning prevention should be established

Given the multisectoral nature of the drowning problem and the relative lack of coordinated engagement to date on this issue, a partnership could do a great deal to catalyse and advance work on drowning prevention. The establishment of a global platform to prevent drowning has been recommended and discussed during the last two World Conferences on Drowning Prevention - a biannual conference organized by the ILS. The aim of the partnership would be to serve as a policy and implementation leadership community on drowning prevention. Objectives of the partnership would include: setting priorities for further development of the drowning prevention field; technical exchange; improvements in gathering drowning mortality and morbidity data; development of guidance for drowning prevention for governments; and raising the profile of drowning prevention in relevant political and public health discussions.

Membership of the partnership should include representation from relevant UN agencies including WHO, IMO, UNICEF and UNISDR; international federations with a focus on swimming and drowning such as ILS; key development assistance agencies; key NGOs and academic institutions engaged in drowning prevention, rural development, disaster preparedness, safe drinking water and child survival issues; public health agencies; and representation from relevant government and industry sectors of a number of core countries with a high drowning burden.

### **APPENDIX 1**

### PREVENTING DROWNING FURTHER READING AND RESOURCES

This section provides further reading and resources on some of the drowning prevention strategies discussed in this report.

### **INSTALL BARRIERS CONTROLLING ACCESS TO WATER**

Product safety standards for barriers are important, particularly when considering how to manufacture them at scale and how they can be used in a wide variety of settings without compromising the essential attributes specified by relevant product safety standards.

The most recent product safety standards for playpens, safety barriers and swimming pool fencing (from Australia, the USA and Europe are:

### **PLAYPENS**

- EN 12227:2010, Playpens for domestic use safety requirements and test methods.
- ASTM F406-13, Standard consumer safety specification for non-full-size baby cribs/ play yards.

### SAFETY BARRIERS (EXPANSION GATES AND EXPANDABLE ENCLOSURES)

- EN 1930:2011, Child use and care articles safety barriers - safety requirements and test methods.
- ASTM F1004-12, Standard consumer safety specification for expansion gates and expandable enclosures.

### SWIMMING POOL FENCING

AS 1926.1-2012, Swimming pool safety safety barriers for swimming pools.

For more information on these standards, visit the relevant standard-issuing body:

- European Standards www.en-standard.eu
- AS Standard (Australia) www.standards.org.au
- ASTM International (USA) www.astm.org

### **PROVIDE SAFE PLACES AWAY** FROM WATER FOR PRE-SCHOOL CHILDREN, WITH CAPABLE CHILD CARE

### VILLAGE-BASED CRÈCHE CASE STUDY, **BANGLADESH**

As described in Section 2, 'Provide safe places away from water for pre-school children, with capable child care', a retrospective cohort analysis in Bangladesh followed a total of 18 596 children with access to village-based crèches for an average of 2.6 years between 2006 and 2010; these were compared to matched controls. The children who participated in the village crèche had an 82% lower chance of drowning than children who did not participate in the crèche.

For more information see Rahman F, Bose S, Linnan L, Rahman A, Mashreky S, Haaland B, Finkelstein E. Cost-effectiveness of an injury and drowning prevention program in Bangladesh. Pediatrics. 2012;130(6).

### TEACH SCHOOL-AGE CHILDREN BASIC SWIMMING, WATER SAFETY AND SAFE RESCUE SKILLS

### SWIMSAFE BANGLADESH CASE STUDY

SwimSafe is a basic swimming programme (using a well-defined stroke) running in Bangladesh, Thailand and Viet Nam. Section 2 provides strong evidence of the benefits of trained instructors teaching basic swimming and safe rescue to rural children aged 4-12 years in controlled environments to prevent drowning.

This 2006-2010 retrospective cohort study of 79 421 participant children and matched control groups showed a 93% reduction in fatal drowning in participants compared to those in non-attending control groups.

### SwimSafe Bangladesh:

- teaches basic swimming, water safety and safe rescue skills;
- uses village ponds modified with submerged platforms for safe training;
- uses a curriculum developed locally and certified by the Royal Life Saving Society of Australia;
- includes child participants age 3-17 years;
- is free to child participants;
- implements child-to-trained instructor ratios of between 2:1 and 5:1 based on children's ability, age and other factors such as malnutrition, asthma, seizures, learning or physical disabilities;
- is usually delivered in 14 lessons over two weeks;
- has already been taught to over 400 000 children.

For more information see Rahman F, Bose S, Linnan L, Rahman A, Mashreky S, Haaland B, Finkelstein E. Cost-effectiveness of an injury and drowning prevention program in Bangladesh. Pediatrics. 2012;130(6).

### TRAIN POTENTIAL BYSTANDER RESCUERS IN SAFE RESCUE AND RESUSCITATION

As emphasized in the main text of the report, once drowning begins, seconds count. Immediate and safe rescue, followed by appropriate resuscitation, are both vital to the survival of a drowning victim and their prospects for avoiding disability. Despite the challenges inherent in addressing the provision of training in low- and middle-income settings where the need is greatest, increasing the number of people capable of responding appropriately in a drowning situation is an important priority in drowning prevention.

### FURTHER SAFE RESCUE AND RESUSCITATION TRAINING REFERENCES

■ Turgut A, Turgut T. A study on rescuer drowning and multiple drowning incidents.

Journal of Safety Research. 2012;
(43)129–132.

- Pearn JH, Franklin R. Flinging the squaler. Lifeline rescues for drowning prevention. International Journal of Aquatic Research and Education. 2009;(3) 315–321.
- Borse NN, Hyder AA, Streatfield PK, Arifeen SE, Bishai D. Childhood drowning and traditional rescue measures: case study from Matlab, Bangladesh. Archives of Disease in Childhood. 2011;(96) 675-680.
- International Life Saving Federation certificates for lifesaver, lifeguard and rescue diver certification: http://www.ilsf.org/certification.
- International Life Saving Federation position statements including medical statements on resuscitation: http://www. ilsf.org/about/position-statements.
- Mecrow TS, Rahman A, Linnan M, Scarr J, Mashreky SR, Talab A, Rahman F. Children reporting rescuing other children drowning in rural Bangladesh: a descriptive study. Injury Prevention. doi:10.1136/ injuryprev-2013-041015.
- The lifesaving manual for instructors: safeguarding lives in, on and near water. Royal Life Saving Society UK. August, 2011.

### SET AND ENFORCE SAFE BOATING, SHIPPING AND FERRY REGULATIONS

The International Maritime Organization (IMO) is the United Nations body responsible for establishing regulations for international shipping, while Interferry is the main body representing the ferry industry worldwide. IMO and Interferry have together launched an ambitious 10-year action plan related to domestic ferry safety with a view to reducing ferry-related fatalities by 90%.

For more information visit
www.interferry.com/ferry\_safety\_project
and www.interferry.com/about/facts.

### FURTHER SAFE BOATING AND FERRY RESOURCES AND REFERENCES:

■ Lawson CT, Weisbrod RE. Ferry transport: the realm of responsibility for ferry disasters in developing nations. Journal of Public Transportation. 2005;131.247.19.1.

### SMALL OR RECREATIONAL BOATING **REGULATION EXAMPLES:**

Victorian recreational boating safety handbook. Victoria: Transport Safety Victoria; 2012 (www.transportsafety.vic.gov.au/ maritime-safety/recreational-maritime/ recreational-boating-safety-handbook, accessed 29 May 2014).

### **BUILD RESILIENCE AND MANAGE FLOOD RISKS AND** OTHER HAZARDS LOCALLY AND NATIONALLY

Emerging evidence suggests that the ability to swim may help people in sudden flooding situations such as tsunamis. This is an important aspect of drowning prevention as flood risk worldwide is increasing. World Meteorological Organization reports that the decade 2001-2010:

- was the second wettest since 1901, and 2010 was the wettest year since instrumental records began;
- floods were the most frequent extreme events;
- storm-deaths declined by 16% and flood deaths by 43%, mainly due to better early warning systems and increased preparedness, despite population increases in disaster-prone areas.

### FURTHER FLOODING AND **DISASTER RISK REDUCTION RESOURCES** AND REFERENCES:

World Health Organization Regional Office for Europe (WHO-EURO) and Public Health England. Floods in the WHO European Region: health effects and their prevention. Copenhagen: WHO-EURO; 2013 (http://www. euro.who.int/\_\_data/assets/pdf\_file/0020/ 189020/e96853.pdf, accessed 29 May 2014).

- Malilay J. Floods. In: Noji E, ed. The public health consequences of disasters. New York, Oxford University Press; 1997:287-302.
- Ahern M, Kovats S. The health impacts of floods. In: Few R, Matthies F, eds. Flood hazards and health: responding to present and future risks. London, Earthscan; 2006:28-53.
- Turgut A, Turgut T. Floods and drowning incidents by floods. World Applied Sciences Journal. 2012;16(8): 1158-1162.
- The Global Climate 2001 2010. A decade of climate extremes. Geneva: World Meteorological Organization; 2013 (http://library.wmo.int/pmb\_ged/ wmo\_1119\_en.pdf, accessed 29 May 2014).
- Developing Early Warning Systems: a checklist. EWC III - Third International Conference on Early Warning, Bonn, Germany 27-29 March 2006 (http://www.unisdr.org/files/608\_10340.pdf, accessed 29 May 2014).
- Global Assessment Reports on disaster risk reduction. Geneva: UNISDR; 2009, 2011 and 2013.
- The United Nations World Water Development Report 4 - Managing water under uncertainty and risk. Geneva: UN; 2012.

### **DEVELOP A NATIONAL WATER** SAFETY PLAN

There is a range of countries with national water safety plans, including Australia, Canada, New Zealand, the Philippines, the Netherlands, the UK and Viet Nam.

The Australian Water Safety Strategy 2012-2015 aims to reduce drowning deaths by 50% by 2020, and has been developed by the Australian Water Safety Council members including Royal Life Saving Society - Australia, Surf Life Saving Australia and AUSTSWIM (www.watersafety.com.au/Portals/0/ AWSC%20Stragegy%202012-15/

AWSC\_Strategy2012\_Brochure%20-%20 Lowres.pdf).

- The Philippines' plan has been drawn up by the Philippine Drowning Prevention Council an NGO-led consultative forum comprising strategic water safety and related government agencies who aim to raise key drowning prevention issues with government, industry and local communities (www.philippinelifesaving.org/filecabinet/PDPPlan2010-15Primer.pdf).
- In the Netherlands, the policy environment has a strong focus on flood prevention and control. The Netherlands' National Water Management Centre in Lelystad monitors water flow in the Netherlands and coordinates the day-to-day changes necessary to keep water levels within the country at an optimal and safe level. In cases of potential flood crises, the National Coordinating Centre provides relevant information to decision makers (see www.rijkswaterstaat.nl). In addition, the Netherlands' Delta programme aims to protect the country from high water and ensure fresh water supply, and while its focus is not on drowning prevention, it is a strong example of how important preventing water-related natural hazards is for some countries (www.deltacommissaris.nl/english/).
- New Zealand's water safety plan is implemented by Water Safety New Zealand (a membership organization comprising boating, marine, fishing, swimming and recreational bodies, and coastguard and police) and aims to lower the country's drowning toll through leadership, awareness of hazards and how to stay safe around water, as well as toolkits for educators (www.watersafety.org.nz).
- The UK launched a drowning prevention strategy in 2013. The strategy is implemented by the National Water Safety Forum, which comprises six specialist advisory groups focusing on safety in relation to beaches, inland water, sea, swimming pools, and on water sports safety information and research. A coordinating group provides a direct link with the national government and the search and rescue sector. The forum's secretariat is based in the Royal

Society for the Prevention of Accidents and it aims to have a strong voice with government on water safety issues (www.nationalwatersafety.org.uk).

### ADDRESS PRIORITY RESEARCH QUESTIONS WITH WELL-DESIGNED STUDIES

For more on relevant research questions and a comprehensive overview of the current knowledge of drowning prevention, rescue and treatment, see Bierens J, editor. Drowning. Heidelberg: Springer Verlag; 2014.

### FURTHER DROWNING PREVENTION INTERVENTION REFERENCES:

- Hyder AA, Borse N, Blum L, Khan R, El Arifeen S, Baqui AH. Childhood drowning in low- and middle-income countries: Urgent need for intervention trials. Journal of Paediatrics and Child Health. 2008; 44(4): 221–227.
- Borse N, Hyder AA, Bishai D, Baker T, Arifeen SE. Potential risk estimation drowning index for children (PREDIC): a pilot study from Matlab, Bangladesh. Accident Analysis & Prevention. 2011;43(6):1901-6.
- Brenner RA, Taneja GS, Haynie DL, Trumble AC, Qian C, Klinger RM, Klebanoff MA. Association between swimming lessons and drowning in childhood: a case-control study. Archives of Pediatric & Adolescent Medicine. 2009;Mar;163(3):203-10.

### APPENDIX 2

### DATA

### **ESTIMATED NUMBER OF DEATHS FROM DROWNING, BY SEX, AGE GROUP,** WHO REGION AND INCOME LEVEL, 2012

							YEA	YEAR 2012										
		TOTAL				MALE	E							FEMALE	\LE			
	REGION	SEXES All ages	All ages	0-27 days	1-59 months	5-9 years	10-14 years	15-24 years	25-44 years	45 years+	All ages	0-27 days	1-59 months	5-9 years	10-14 years	15-24 years	25-44 years	45 years+
	WORLD	372,441	250,353	893	37,870	29,690	19,605	42,151	51,787	68,357	122,089	630	26,614	14,779	10,138	13,763	14,776	41,389
HIGH	HIGH-INCOME COUNTRIES	34,455	26,258	12	891	574	488	2,967	7,161	14,164	8,197	9	406	172	180	368	1,029	6,036
	African Region	75,468	50,650	170	10,416	8,852	5,066	11,203	9,616	5,327	24,819	101	6,813	5,643	3,011	3,447	2,679	3,126
	Region of the Americas	17,564	14,539	19	1,333	793	1,023	3,487	4,255	3,628	3,026	12	781	369	370	397	451	646
LOW- AND MIDDLE-	Eastern Mediterranean Region	29,484	18,795	111	4,891	1,990	1,347	3,818	3,637	3,001	10,690	98	4,333	1,222	747	1,324	1,127	1,850
COUNTRIES	European Region	11,121	8,781	56	964	342	317	1,116	2,729	3,286	2,340	18	617	120	126	208	388	864
	South-East Asia Region	130,149	87,782	385	13,054	11,738	6,639	13,418	18,541	24,008	42,368	271	9,749	4,611	4,068	5,858	5,185	12,625
	Western Pacific Region	73,454	42,978	170	6,308	5,378	4,694	6,047	5,698	14,683	30,476	136	3,905	2,633	1,629	2,146	3,890	16,137

### ESTIMATED RATES OF DEATHS FROM DROWNING, BY SEX, AGE GROUP, WHO REGION AND INCOME LEVEL, 2012, PER 100 000 POPULATION 1.2

							YEA	YEAR 2012										
		TOTAL				MALE	ш							FEMALE	ALE			
	REGION	SEXES All ages	All ages	0-27 days	1-59 months	5-9 years	10-14 years	15-24 years	25-44 years	45 years+	All ages	0-27 days	1-59 months	5-9 years	10-14 years	15-24 years	25-44 years	45 years+
	WORLD	5.2	7.0	1	11.4	9.3	6.4	8.9	4.9	7.3	3.4	ı	9.6	5.0	3.5	2.3	1.5	4.1
HIGH	HIGH-INCOME COUNTRIES	2.3	3.8	1	2.4	1.6	1.4	3.6	3.9	5.8	6.0	1	1.2	0.5	0.5	0.5	9.0	2.1
	African Region	7.9	10.8	1	14.3	14.0	9.3	12.6	8.9	9.3	2.0	1	9.6	9.1	5.6	3.9	2.5	4.9
	Region of the Americas	3.0	5.1	1	5.1	2.9	3.7	6.7	5.0	5.4	1.0	1	3.1	1.4	1.4	8.0	0.5	0.8
LOW- AND MIDDLE-	Eastern Mediterranean Region	5.0	6.4	1	14.1	6.2	4.4	9.9	4.6	0.9	3.6	1	13.2	4.0	2.6	2.4	1.4	3.6
COLINTRIES	European Region	4.0	9.9	1	9.3	3.5	3.3	5.0	6.7	9.8	1.7	1	6.3	1.3	1.4	1.0	1.0	1.8
	South-East Asia Region	7.4	8.6	ı	14.4	12.6	7.2	7.7	9.9	11.6	2.0	1	11.8	5.4	4.8	3.6	1.9	0.9
	Western Pacific Region	4.8	5.6	1	10.5	9.6	9.8	4.2	2.1	5.6	3.9	1	7.5	5.4	3.4	1.6	1.5	6.2

Source: WHO Global Health Estimates.
\* Rate per 100 000 live hirths

Rate per 100 000 live births
Disaggregated data on live births were not available
to estimate rates by sex or region.

<sup>1</sup> Estimates cover ICD-10 categories W65-W74, and therefore do not include drownings due to natural disasters, intentional drownings, or aquatic transport.

### AS REPORTED TO WHO BY COUNTRIES/AREAS **DEATHS FROM DROWNING**

reported to WHO represented at least 70% of all deaths that occurred in the respective countries/areas. Statistics are presented for countries/areas where the proportion of the total deaths from all causes

Data from vital registration system with coverage estimated at 70-84%. Countries without the 'a' notation have vital registration systems with coverage estimated at 85% or higher. Data only available for codes W65-W74 Notes

q

Number of deaths Number of deaths per 100 000 population Not available/applicable

No. Rate

Rates are not computed for countries with population below 200 000. Rates in columns for both sexes combined, or for all males or all females columns, are age-standardized death rates per 100 000.

Deaths where the age and sex of the deceased were not known were distribution of drowning deaths in the population. The numbers of deaths have therefore been rounded to the nearest whole number. Any apparent proportionately redistributed across age groups and sex based on the discrepancy in the total sums is due to rounding.

OLI COM	NOIES	¢	ਰ			c	ਰ			c	<b>5</b>										
	45+	7	1.6	0	I	0	ı	38	9.0	-	0.2	-	ı	40	6.0	20	2.4	က	0.3	2	3.5
	25–44	œ	1.8	0	ı	0	ı	15	0.3	0	0.0	0	1	22	2.0	4	0.3	4	0.3	0	0:0
	20–24	0	0.0	0	1	0	ı	œ	0.5	0	0.0	0	1	9	0.7	-	0.4	2	0.5	0	0.0
	15–19	2	1.3	0	ı	0	ı	6	9.0	0	0.0	0	ı	4	0.5	0	0.0	-	0.2	0	0.0
<b>FEMALES</b>	10–14	က	2.0	0	ı	0	ı	7	0.4	0	0.0	0	1	4	9.0	0	0.0	4	1.0	0	0.0
ш.	5–9	4	2.9	0	ı	0	ı	6	9.0	-	1.2	0	ı	0	0.0	0	0.0	0	0:0	0	0.0
	1-4	7	7.2	0	ı	0	ı	41	3.1	0	0.0	0	1	7	1.2	-	9.0	9	5.6	က	29.8
	<u>۸</u>	0	0.0	0	1	0	ı	9	1.8	0	0:0	0	1	3	2.0	-	2.5	0	0.0	0	0:0
	ALL	31	2.0	0	I	0	1	135	0.7	2	0.1	-	1	98	0.7	22	8:0	20	0.5	2	3.1
	45+	14	3.3	-	1	0	ı	133	2.4	19	4.0	4	1	108	2.5	64	3.5	12	1.2	œ	16.8
	25–44	16	3.8	0	ı	0	ı	157	2.7	15	3.6	-	1	73	2.3	21	1.8	9	0.5	9	10.8
	20–24	12	9.4	0	1	2	ı	74	4.3	14	9.6	0	1	21	2.5	9	2.2	2	1.1	0	0:0
	15–19	œ	5.0	0	ı	2	ı	88	5.1	2	4.4	0	ı	=	1.4	2	8.0	4	8.0	-	6.1
MALES	10–14	œ	5.1	0	ı	0	ı	30	1.8	-	1.1	0	1	3	0.4	0	0.0	က	0.7	0	0:0
	5–9	9	4.2	0	I	0	1	18	1	-	1.0	-	1	11	1.5	3	1.5	-	0.3	0	0:0
	1-4	က	2.8	0	I	0	ı	99	4.8	က	3.4	0	1	17	2.8	2	1.2	12	4.4	0	0.0
	^	0	0.0	0	ı	-	I	က	6.0	0	0.0	0	1	2	1.2	0	0.0	0	0.0	0	0.0
	ALL	29	4.4	-	ı	2	ı	269	2.8	28	3.8	9	1	246	2.1	86	1.9	43	1.0	15	8.3
BOTH SEXES	COMBINED	86	3.2	-	1	5	I	704	1.7	09	1.9	7	1	332	1.4	155	1.3	63	0.7	20	5.5
	MEASURE	No.	Rate	No.	Rate	No.	Rate	No.	Rate	No.	Rate	No.	Rate	No.	Rate	No.	Rate	No.	Rate	No.	Rate
2	TEAK	7000	7004	204.0	7107	0000	6007	0.00	7107	2042	2012	201.0	7107	7	1107	0.400	7107	2000	7007	0	2010
COUNTRY/	AREA	o e e e e e e e e e e e e e e e e e e e	Alballa	oll:	Anguilla	Antigua	and Barbuda	1	Aigenma		Alliella	24	Aluba	ciloatoriA	Australia	(:	Ausura	1000	Azelbaljali	9	Бапатаѕ

Source: WHO Mortality Database as of 30 April 2014.

1 Drowning: ICD-10 codes W65-W74, V90, V92, X71, X92 and Y21 apart from countries/areas indicated by 'b', where data were only available for codes W65-W74.

Notes

Data from vital registration system with coverage estimated at 70–84%. Countries without the 'a' notation have vital registration systems with coverage estimated at 85% or higher. Data only available for codes W65-W74

No. Rate -

MOTER	NO ES					-4	۵																						
	45+	0	0.0	2	3.6	70	3.0	9/	3.0	-	4.1	1	ı	က	I	0	0:0	190	0.7	0	1	-	5.6	27	1.4	74	1.0	0	1
	25-44	က	1.7	0	0.0	28	2.0	9	0.4	-	2.2	0	ı	5	ı	0	0:0	195	9.0	0	1	-	1.3	3	0.3	21	0.4	0	1
	20-24	-	2.2	0	0:0	က	0.7	0	0:0	0	0.0	0	ı	0	ı	0	0.0	49	9.0	0	1	0	0.0	1	0.5	9	0.5	0	1
	15–19	0	0.0	0	0.0	-	0.3	0	0:0	0	0.0	0	ı	9	ı	0	0:0	84	1.0	0	1	0	0.0	0	0:0	5	0.5	0	1
FEMALES	10-14	0	0.0	0	0.0	6	3.9	0	0.0	-	2.7	0	1	4	ı	0	0:0	121	1.4	0	1	0	0.0	2	1.3	-	0.1	0	1
ľ	6-9	0	0.0	0	0.0	4	1.8	0	0:0	0	0.0	0	I	0	1	0	0.0	94	1.1	0	1	0	0.0	1	9.0	2	0.2	0	1
	1-4	2	5.8	0	0.0	5	2.6	-	0.4	2	13.6	0	I	∞	ı	0	0.0	166	2.8	0	1	0	0.0	1	0.7	က	0.4	0	1
	< T >	0	0.0	0	0.0	0	0.0	-	1.5	0	0:0	0	1	က	ı	0	0:0	14	1.0	0	1	0	0.0	0	0.0	-	0.5	0	1
	ALL	9	1.0	2	1.0	120	2.1	84	1.0	2	3.2	1	I	29	ı	0	0.0	913	6.0	0	1	2	1.0	35	0.7	113	0.5	0	1
	45+	က	2.3	2	4.1	302	18.7	81	3.6	9	26.0	-	I	က	I	ဗ	0.4	1431	5.8	2	1	2	4.8	61	3.9	172	2.4	1	1
	25-44	9	1.6	-	2.4	261	18.5	22	1.5	œ	18.1	2	ı	Ξ	I	0	0.0	1923	6.3	4	1	4	4.8	24	2.2	97	2.0	1	1
	20–24	0	0.0	-	9.3	72	17.2	က	6.0	က	19.7	0	ı	0	ı	0	0.0	627	7.3	2	1	2	9.2	8	3.5	34	2.8	0	1
	15–19	0	0.0	-	9.5	40	12.2	က	6.0	-	6.1	0	ı	14	I	0	0.0	728	8.7	0	ı	-	5.2	4	2.2	19	1.7	0	1
MALES	10–14	-	2.7	0	0.0	Ξ	4.6	0	0.0	-	5.6	0	I	12	ı	0	0.0	343	3.9	0	ı	0	0.0	4	2.5	80	8.0	0	1
	6-9	2	4.6	0	0.0	21	9.1	5	1.6	က	16.1	0	ı	0	ı	0	0.0	209	2.4	0	ı	0	0.0	2	1.2	6	1.0	0	1
	1-4	-	2.8	0	0.0	œ	4.0	က	1.	-	9.9	-	I	Ξ	I	0	0.0	300	4.8	0	ı	2	13.0	4	2.8	11	1.4	0	1
	\ -	-	11.7	0	0.0	-	1.8	0	0.0	0	0.0	0	ı	က	ı	0	0.0	13	6.0	0	1	0	0.0	0	0.0	0	0.0	0	1
	ALL	14	2.5	5	3.6	717	14.5	117	1.7	23	17.0	4	ı	54	ı	3	0.1	5574	2.7	8	1	#	5.3	107	2.7	350	1.9	2	1
BOTH SEXES	COMBINED	20	1.9	7	2.3	837	8.0	201	1.3	28	10.0	5	1	83	I	3	0.0	6487	3.3	8	ı	13	3.2	142	1.7	463	1.2	2	1
MEACIDE	MEASONE	No.	Rate	No.	Rate	No.	Rate	No.	Rate	No.	Rate	No.	Rate	No.	Rate	No.	Rate	No.	Rate	No.	Rate	No.	Rate	No.	Rate	No.	Rate	No.	Rate
VEAD	5	0000	5002	504.4	1107	0000	6007	0,000	0102	0	7010	0400	0102	0000	5002	2011	1107	2044	1107	0000	6007	7	1107	2042	2012	2044	71107	2010	7010
COUNTRY/	AREA		Dallialli		Dalibauus		pelarus	Series Co	Delgiuii		PEIIZE	op: made	Dellinua	Bolivia (Plurina-	tional State of)	Bosnia and	Herzegovina	- Co	DIAZII	British	Virgin Islands	Brunei	Darussalam	Dulgonio	Dulgalia	C	Callana	Operation Information	Cayman Islands

Notes α

Q

Data from vital registration system with coverage estimated at 70–84%. Countries without the 'a' notation have vital registration systems with coverage estimated at 85% or higher. Data only available for codes W65–W74

No. Rate

MOTES	NOIES																							c	ष				
	45+	17	9.0	34	9.0	4	9.0	43	4.0	9	0.3	7	3.5	40	1.6	14	1.1	-	ı	21	1.2	25	0.3	11	1.5	10	3.0	5	5.3
	25-44	Ξ	0.4	28	0.4	4	9.0	4	0.7	1	0.1	က	1.8	9	0.4	4	9.0	0	ı	20	6.0	25	0.2	11	1.2	2	1.1	2	1.8
	20-24	2	0.3	15	0.7	2	6.0	0	0.0	0	0.0	0	0:0	က	6:0	0	0.0	0	I	9	6.0	18	0.5	5	1.6	0	0.0	0	0.0
	15–19	က	0.4	27	1.3	0	0.0	1	0.8	1	0.3	0	0.0	-	0.4	0	0.0	0	ı	9	0.8	24	0.7	9	1.7	0	0.0	0	0.0
FEMALES	10–14	4	9.0	19	6.0	4	2.0	0	0.0	0	0.0	0	0.0	0	0:0	0	0.0	0	ı	10	1.3	26	0.7	9	1.7	-	3.3	0	0.0
	2-6	2	0.3	16	0.7	0	0.0	0	0.0	1	0.3	0	0.0	0	0.0	0	0.0	0	ı	12	1.6	32	8.0	9	2.0	0	0.0	-	2.7
	1-4	10	2.1	65	3.7	0	0:0	0	0:0	9	2.7	-	4.1	2	6:0	0	0:0	0	ı	33	5.3	116	3.3	5	2.1	-	3.5	2	6.3
	\ -	0	0.0	9	1.4	0	0.0	0	0.0	0	0:0	0	0:0	0	0:0	0	0:0	-	1	0	0.0	10	1.1	1	1.5	0	0.0	-	12.1
	ALL	49	9.0	211	6:0	14	9.0	48	1.2	15	0.3	<del>=</del>	1.7	52	0.7	18	0.4	2	ı	108	1.3	276	9:0	51	1.5	14	1.5	12	2.8
	45+	150	5.7	186	3.5	31	4.8	62	6.9	102	4.8	7	3.7	93	4.4	48	4.0	2	ı	111	6.5	87	1.0	49	8.8	24	10.3	15	12.1
	25-44	114	4.5	251	3.7	37	4.9	12	2.1	98	5.0	2	1.	44	5.6	19	5.6	0	ı	140	6.3	258	2.3	20	9.7	Ξ	0.9	9	4.7
	20–24	30	4.0	92	4.5	21	9.0	7	5.3	21	4.9	0	0.0	Ξ	3.1	0	0.0	-	ı	29	9.2	509	5.2	31	10.0	4	8.9	2	13.0
	15–19	56	3.5	142	6.4	8	3.7	3	2.4	16	4.2	0	0.0	2	1.8	-	0.5	0	ı	69	9.4	313	8.2	32	8.7	-	2.9	က	7.3
MALES	10–14	Ξ	1.7	64	2.8	7	3.4	2	1.8	11	3.1	0	0.0	-	0.4	0	0.0	-	ı	22	2.8	184	4.7	12	3.3	0	0.0	4	10.0
	99	2	8.0	64	2.8	2	1.0	-	1.0	5	1.5	0	0.0	-	0.4	0	0.0	0	ı	18	2.2	118	2.8	6	2.9	0	0:0	2	4.8
	1-4	16	3.2	103	9.9	4	2.7	0	0.0	2	2.1	-	3.8	2	8.0	1	8.0	0	ı	45	6.9	169	4.6	3	1.2	0	0.0	7	19.6
	<u>^</u>	-	8.0	Ξ	2.4	0	0.0	0	0.0	0	0.0	0	0.0	0	0.0	0	0.0	0	ı	3	1.8	2	0.5	1	1.4	0	0.0	0	0.0
	ALL	353	4.0	916	4.0	110	4.4	87	3.3	247	4.1	10	1.5	157	2.5	69	2.0	4	ı	475	6.2	1343	3.1	208	7.4	40	5.6	43	9.7
BOTH SEXES	COMBINED	402	2.3	1127	2.4	124	2.5	135	2.3	262	2.2	21	1.5	209	1.6	87	1.2	9	I	583	3.8	1619	1.8	259	4.2	54	3.3	55	6.3
MEACIIDE	MEASONE	No.	Rate	No.	Rate	No.	Rate	No.	Rate	No.	Rate	No.	Rate	No.	Rate	No.	Rate	No.	Rate	No.	Rate	No.	Rate	No.	Rate	No.	Rate	No.	Rate
VEAD	5	7	1107	7	71107	0,000	2012	2012	2012	2044	1102	2044	1102	0040	2012	0040	7107	2044	1107	2012	2012	2011	7011	2011	2011	2042	2012	2044	7011
COUNTRY/	AREA	C	<u> </u>	0	COLONINA	0	ousta nica	000	Oloalia	3411	Cuna		cypius	4000	סקפכוו שפלחחווכ	7	Delliaik	Cicimi	000	ropo	Ecuado	100	Egypt	El Colvador	El Salvadul		ESIONA	i	Ē

Notes

Data from vital registration system with coverage estimated at 70-84%. Countries without the 'a' notation have vital registration systems with coverage estimated at 85% or higher. Data only available for codes W65-W74

No. Rate

MOTES	NOIES																			c	<b>5</b>								
	45+	34	2.5	447	3.0	0	0.0	11	1.	245	1.1	66	3.7	0	1	5	5.2	4	0.4	-	1.5	20	1.2	41	1.7	-	1.7	24	3.1
	25–44	က	0.5	43	0.5	0	0.0	9	6.0	25	0.2	7	0.4	0	1	0	0.0	12	9.0	4	3.5	8	9:0	8	9.0	-	2.3	10	1.4
	20–24	-	9.0	က	0.2	0	0:0	2	77	8	0.3	3	1.0	0	1	0	0.0	4	9.0	2	0.9	0	0.0	1	0.3	0	0.0	-	0.7
	15–19	0	0.0	2	0.1	0	0.0	0	0:0	-	0.1	0	0.0	0	1	0	0.0	2	0.3	0	0.0	0	0.0	0	0.0	0	0:0	2	1.5
FEMALES	10–14	0	0.0	က	0.2	-	8.3	0	0.0	4	0.2	0	0.0	0	1	0	0.0	80	8.0	-	2.4	1	0.7	3	1.3	0	0.0	0	0.0
ľ	9-6	0	0.0	-	0.1	-	9.7	1	6:0	4	0.2	-	9.0	0	1	0	0.0	80	8.0	-	2.0	0	0.0	0	0.0	0	0:0	0	0.0
	1-4	4	3.4	16	1.0	0	0:0	1	6:0	9	0.4	-	0.5	0	1	0	0.0	10	1.1	-	5.6	0	0.0	1	0.5	0	0.0	0	0.0
	\ -	0	0:0	က	8.0	0	0.0	2	7.4	0	0.0	1	1.7	0	1	0	0.0	-	0.5	0	0.0	0	0.0	0	0.0	0	0.0	0	0.0
	ALL	42	1.0	518	1.0	2	1.4	23	6:0	293	0.4	112	1.	0	1	5	1.6	49	9.0	10	5.6	29	9.0	54	0.8	2	1.2	37	1.4
	45+	94	8.0	298	4.8	0	0.0	21	2.8	338	1.7	212	9.0	က	1	14	17.7	62	5.9	24	40.4	23	1.5	94	2.0	2	3.6	46	6.3
	25–44	27	3.9	160	1.9	4	12.9	15	2.4	81	8.0	29	3.5	0	1	7	13.1	86	5.9	24	21.4	9	0.7	44	3.0	4	8.9	19	2.7
	20–24	9	3.5	40	2.0	0	0.0	7	3.8	22	6.0	17	5.5	0	ı	0	0.0	48	7.0	2	6.1	2	1.0	12	3.8	0	0.0	2	3.6
	15–19	က	1.8	27	1.4	-	8.8	6	0.9	6	0.4	4	1.4	0	1	0	0.0	45	5.4	2	13.3	3	1.5	10	3.4	0	0.0	4	2.9
MALES	10–14	0	0.0	10	0.5	က	24.3	8	6.5	7	0.4	1	0.4	0	1	0	0.0	16	1.7	4	8.3	0	0.0	9	2.4	0	0.0	0	0.0
	69	-	0.7	<b>®</b>	0.4	2	14.6	2	1.6	9	0.3	4	1.5	0	1	0	0.0	16	1.5	2	3.5	1	0.8	0	0.0	0	0.0	0	0.0
	1-4	0	0.0	19	1.2	က	27.4	0	0.0	7	0.5	0	0.0	0	1	0	0.0	21	2.3	2	11.7	0	0.0	2	1.0	0	0.0	1	0.7
	\ -	-	3.2	2	0.5	0	0.0	0	0.0	2	9.0	0	0.0	0	ı	0	0.0	-	0.5	0	0.0	0	0.0	0	0.0	0	0.0	0	0:0
	ALL	132	3.8	864	2.2	13	9.7	63	3.0	472	0.9	297	3.9	က	-	21	9.0	307	4.9	99	24.7	36	0.0	168	3.1	9	3.7	75	3.1
BOTH SEXES	COMBINED	174	2.4	1382	1.6	15	5.5	98	2.0	292	9.0	409	2.5	3	-	26	5.0	356	2.6	92	11.8	92	0.7	222	1.9	8	2.5	112	2.3
MEACIDE	MEASONE	No.	Rate	No.	Rate	No.	Rate	No.	Rate	No.	Rate	No.	Rate	No.	Rate	No.	Rate	No.	Rate	No.	Rate	No.	Rate	No.	Rate	No.	Rate	No.	Rate
VEAD		0	7107	7	7011	2011	71107	2012	7107	2042	2012	0044	1102	004.00	2012	2044	2011	0,100	7107	0,000	2010	2011	2011	2012	2012	0000	6007	0,000	0107
COUNTRY/	AREA	- 1 - 1 - 1 - 1	LIE	6	France	4	רופווכוו מחומוומ		georgia		germany	C	9099	2	Glellaua	open O	ananeionipe	0	Guatelliala		Guyalla	Hong Kong CAD	ARS BION BION	700001	nungary		lceiailu	7	Irelatio

Notes a

Q

Data from vital registration system with coverage estimated at 70–84%. Countries without the 'a' notation have vital registration systems with coverage estimated at 85% or higher. Data only available for codes W65–W74

Number of deaths Number of deaths per 100 000 population Not available/applicable

No. Rate

NOTES	NOIES						ত			-4	a	c	ত																
	45+	က	0.2	126	0.8	0	0.0	3949	11.5	35	1.4	0	I	0	0.0	19	3.2	22	3.9	53	7.0	-	6.0	0	0.0	2	2.0	-	1.0
	25-44	2	0.2	14	0.2	-	0.3	166	1.0	38	1.5	0	ı	0	0:0	17	2.2	7	2.5	10	2.2	0	0:0	-	2.0	0	0.0	-	1.8
	20-24	0	0:0	4	0.3	0	0.0	59	6:0	8	1.0	0	ı	-	0.7	4	1.3	0	0.0	1	6:0	0	0:0	0	0.0	0	0.0	0	0.0
	15–19	0	0.0	2	0.1	0	0.0	16	0.5	12	1.9	0	1	0	0.0	œ	2.8	-	1.9	2	2.1	0	0.0	3	17.0	0	0.0	0	0.0
FEMALES	10-14	0	0.0	0	0.0	-	0.7	12	0.4	12	2.2	0	ı	0	0.0	9	2.3	0	0.0	0	0:0	0	0.0	1	6.2	0	0.0	0	0.0
_	99	-	0.3	က	0.2	0	0.0	9	0.2	8	1.2	0	1	-	8.0	9	2.4	1	2.0	2	2.8	0	0.0	0	0.0	0	0.0	0	0.0
	4	-	0.3	4	9.0	2	1.9	8	0.4	23	3.4	0	ı	2	1.7	31	13.4	-	2.3	1	1.6	0	0:0	0	0.0	0	0.0	0	0.0
	<u>^</u>	0	0.0	0	0.0	0	0.0	1	0.2	0	0:0	0	1	0	0.0	2	3.0	0	0.0	0	0:0	0	0.0	0	0.0	0	0.0	0	0.0
	ALL	7	0.2	153	0.3	4	0.3	4187	2.4	137	1.6	0	ı	4	0.3	93	3.3	32	2.3	69	3.1	-	0.3	5	2.6	2	9.0	2	9.0
	45+	14	1.3	239	1.8	4	1.3	4280	14.4	182	9.3	0	1	4	1.0	09	12.1	89	18.3	131	25.9	-	1.0	4	13.2	4	4.4	æ	10.3
	25-44	12	7:	92	1	2	1.3	335	1.9	290	11.7	0	1	7	9.0	96	12.7	38	13.3	65	14.9	0	0.0	2	4.2	2	3.4	9	14.6
	20-24	က	1.0	31	2.0	2	1.9	73	2.1	83	10.3	0	ı	0	0.0	24	8.0	2	2.7	6	7.5	0	0.0	0	0.0	-	6.7	-	7.7
	15–19	-	0.3	12	8.0	0	0.0	43	1.4	62	9.5	0	ı	0	0.0	15	5.0	9	10.7	8	8.1	0	0:0	-	5.3	0	0:0	0	0.0
MALES	10-14	က	6:0	7	0.5	2	1.4	30	1.0	30	5.3	0	ı	-	6.0	œ	3.0	0	0.0	4	5.2	0	0.0	-	5.9	0	0.0	0	0.0
	9-9	က	8.0	6	9.0	-	0.7	19	0.7	41	0.9	0	1	0	0.0	14	5.4	-	1.9	2	2.7	0	0.0	0	0.0	0	0.0	0	0.0
	4-	2	9.0	7	9:0	0	0.0	23	1.	44	6.2	0	ı	2	1.6	45	18.7	-	2.2	3	4.6	0	0.0	1	7.3	0	0.0	0	0.0
	<u>^</u>	0	0.0	0	0.0	0	0.0	8	1.5	2	1.0	0	1	0	0.0	က	4.2	0	0.0	0	0:0	0	0.0	0	0.0	0	0.0	0	0.0
	ALL	38	1.0	401	1.2	14	1.2	4812	4.1	735	8.9	0	ı	14	6.0	265	10.3	116	10.4	222	13.8	-	0.3	6	6.1	7	2.7	15	8.2
BOTH SEXES	COMBINED	45	9.0	554	0.7	18	0.7	8999	3.2	872	5.1	0	1	18	9:0	358	6.7	148	6.0	291	8.1	2	0.3	14	4.5	6	1.6	17	4.0
MEACHDE	MEASONE	No.	Rate	No.	Rate	No.	Rate	No.	Rate	No.	Rate	No.	Rate	No.	Rate	No.	Rate	No.	Rate	No.	Rate	No.	Rate	No.	Rate	No.	Rate	No.	Rate
VEAD	5	7	1102	0,000	0102	0000	0007	2011	1102	2012	2012	2004	7007	0044	7011	0,500	2010	0.100	7107	2012	2012	2012	2012	2011	7011	7	1102	7	1107
COUNTRY/	AREA		Israel	2 0 <del>1</del>	Italy	0	James	2000	Japan	actor/loco/l	Nazanistali	irib to	NIIDAU	tion.	NUWAIL	a open son /	Nyigyzstali		Latvia	ciacind#i	Liuluallia	Siloquoxi	Fuxellibouily	Maldivide	Maluives	4	Malla	1	Mai uinque

Notes

Data from vital registration system with coverage estimated at 70-84%. Countries without the 'a' notation have vital registration systems with coverage estimated at 85% or higher. Data only available for codes W65-W74

No. Rate -

MOTES	NOIES																			c	ਰ			c	ಠ				
	45+	2	6:0	0	0.0	25	0.4	2	1.6	0	ı	63	1.6	-	ı	Ξ	1.3	19	1.8	2	1.4	4	6.0	1	0.2	247	3.0	132	1.5
	25-44	-	0.5	0	0.0	89	0.4	1	1.2	0	I	9	0.3	0	ı	က	0.5	2	8.0	0	0.0	4	0.7	3	0.3	157	1.3	32	9.0
	20-24	0	0.0	0	0.0	22	0.4	0	0.0	0	I	-	0.2	0	ı	0	0.0	0	0.0	0	0.0	-	9.0	-	0.3	43	1.0	3	0.2
	15–19	0	0.0	0	0.0	42	0.7	0	0.0	0	ı	က	9.0	0	ı	က	1.9	2	1.3	2	1.5	-	9.0	2	9.0	84	1.8	5	0.4
FEMALES	10-14	0	0.0	0	0.0	31	0.5	0	0:0	0	ı	0	0.0	0	ı	-	0.7	0	0.0	2	1.7	9	3.5	3	6.0	139	2.8	3	0.3
ľ	69	0	0.0	0	0.0	59	0.5	0	0.0	0	I	0	0.0	0	ı	0	0.0	0	0.0	0	0.0	2	2.8	1	0.3	161	3.0	0	0.0
	4-1	0	0.0	0	0.0	106	2.4	0	0.0	0	I	2	9.0	0	1	-	8.0	-	8.0	3	2.7	4	2.8	5	1.7	200	4.5	2	0.3
	<u>~</u>	0	0.0	0	0.0	16	1.5	0	0.0	0	I	0	0.0	0	ı	-	3.2	0	0.0	0	0.0	-	2.8	0	0.0	Ξ	1.0	2	1.0
	ALL	က	9.4	0	0.0	372	9.0	3	8.0	0	ı	75	9.0	-	ı	20	8.0	27	6.0	6	8.0	56	1.4	16	0.4	1042	2.4	179	0.7
	45+	16	8.2	0	0.0	517	4.2	2	1.8	0	ı	103	2.9	0	ı	23	2.9	43	4.3	-	9:0	34	9.7	56	4.1	999	9.0	455	6.4
	25-44	14	7.3	0	0.0	633	3.7	-	1.2	0	ı	20	6.0	0	ı	Ξ	1.9	13	1.9	6	1.3	34	0.9	38	4.3	813	6.7	267	4.5
	20-24	2	9.7	0	0.0	277	5.3	0	0.0	0	I	2	1.0	0	ı	9	3.7	-	9.0	2	2.1	=	6.9	16	2.0	239	5.5	73	5.5
	15–19	က	5.9	0	0.0	289	4.9	0	0.0	0	ı	2	0.4	-	ı	10	0.9	4	2.4	9	4.0	16	9.2	21	6.1	241	5.0	22	4.7
MALES	10-14	-	2.1	0	0.0	110	1.8	0	0.0	0	I	2	0.4	0	ı	2	1.3	-	9.0	-	6.0	9	3.3	16	4.5	227	4.3	18	1.9
	5–6	0	0.0	0	0.0	78	1.3	1	5.1	-	ı	2	0.4	0	ı	0	0.0	0	0:0	2	1.9	9	3.2	3	8.0	280	4.9	4	0.4
	4-	0	0.0	0	0.0	182	3.9	0	0.0	0	ı	9	1.6	0	ı	က	2.4	0	0.0	8	6.9	10	9.9	11	3.7	303	6.5	8	1.0
	<u>~</u>	0	0.0	0	0.0	22	1.9	0	0.0	0	I	0	0.0	0	ı	0	0.0	0	0.0	0	0.0	0	0.0	0	0.0	20	1.8	0	0.0
	ALL	39	5.9	0	0.0	2107	3.7	4	1.3	-	ı	140	1.3	-	ı	55	2.4	62	2.0	32	1.8	117	6.3	132	4.0	2788	6.9	880	4.2
BOTH SEXES	COMBINED	42	3.1	0	0.0	2479	2.1	2	1.1	1	ı	215	1.0	2	1	75	1.6	68	1.4	41	1.4	143	3.8	148	2.2	3830	4.6	1059	2.4
MEACIIDE	MEASONE	No.	Rate	No.	Rate	No.	Rate	No.	Rate	No.	Rate	No.	Rate	No.	Rate	No.	Rate	No.	Rate	No.	Rate	No.	Rate	No.	Rate	No.	Rate	No.	Rate
VEAD	5	0,000	2012	7	701	0.00	2012	0000	5003	2044	1107	0,000	2012	0000	7000	0,00	7010	07	7107	0040	0102	2044	71107	2011	71107	0000	7000	2042	7107
COUNTRY/	AREA	11:11:11:11:11:11:11:11:11:11:11:11:11:	Maurinus	110000	Мауопе		Mexico	Montaga	Montenegro	+03300	MOIIISEITAL		Nemeriands	Netherlands	Antilles	Non-Zoolood	New Zealailu		NOIWAY	C		Concession	rallallia	Company	ralayuay	300	Spillddillin	Dario	rolaliu

Notes a Da

Q

Data from vital registration system with coverage estimated at 70–84%. Countries without the 'a' notation have vital registration systems with coverage estimated at 85% or higher. Data only available for codes W65–W74

No. Nun Rate Nun - Not

MOTES	NOIES					c	ष											q											
	45+	39	1.5	-	0.1	0	0.0	275	2.7	23	3.2	3	2.2	0	1	80	1.7	793	2.3	0	1	0	1	0	1	0	ı	35	1.7
	25-44	2	0.1	-	0.2	0	0.0	78	1.0	7	1.3	0	0.0	0	1	17	0.5	605	2.8	0	ı	-	ı	0	1	0	ı	4	0.3
	20-24	-	0.4	-	0.7	-	2.4	8	0.5	2	1.2	0	0:0	0	1	7	6:0	103	1.7	-	1	0	1	0	1	0	ı	-	0.3
	15–19	0	0.0	0	0.0	0	0.0	1	0.1	1	8.0	0	0.0	0	1	4	0.7	80	1.9	0	ı	0	1	0	1	0	ı	2	0.7
FEMALES	10–14	2	8.0	0	0.0	0	0.0	2	0.1	0	0.0	0	0.0	0	ı	10	1.9	92	2.9	0	1	0	ı	0	1	0	ı	2	0.8
_	99	-	0.4	0	0.0	0	0.0	8	0.7	3	3.3	0	0.0	0	ı	9	1.2	68	2.0	0	1	0	ı	0	1	0	I	2	0.8
	1-4	-	0.5	0	0.0	-	2.8	3	0.3	3	4.0	2	6.9	0	ı	9	1.5	9/	2.4	0	1	0	ı	0	1	0	ı	-	0.5
	\ -	0	0.0	0	0.0	0	0.0	1	0.4	0	0.0	0	0.0	0	ı	1	1.1	7	6.0	0	1	-	ı	0	1	0	ı	0	0.0
	ALL	46	0.5	က	0.2	2	0.4	376	1.2	39	2.0	2	1.1	0	1	131	1.1	1825	2.4	-	1	2	ı	0	1	0	ı	48	0.8
	42+	63	2.9	<del>=</del>	1.8	က	1.4	929	7.2	06	16.1	7	5.8	-	ı	285	7.5	4241	17.8	0	1	9	ı	0	1	3	ı	42	2.3
	25-44	19	1.2	9	1.2	œ	6.0	337	4.3	20	9.0	2	4.3	-	ı	139	3.9	4126	19.9	-	1	-	ı	0	1	0	ı	21	1.5
	20–24	-	0.3	9	4.2	4	2.5	62	3.6	16	9.4	0	0.0	0	ı	40	5.1	827	13.1	0	1	0	ı	0	1	1	ı	80	2.4
	15–19	4	1.5	-	0.7	0	0.0	41	2.3	16	12.2	-	2.8	0	1	38	9.9	404	9.0	0	1	0	ı	0	1	0	ı	က	1.0
MALES	10–14	2	0.7	0	0.0	-	2.6	23	1.5	14	14.0	-	2.8	0	ı	31	5.6	192	5.8	0	1	-	ı	0	1	0	ı	6	3.2
	9-6	0	0.0	-	8.0	-	2.2	16	1.4	7	7.3	0	0.0	0	1	11	2.0	219	6.1	-	1	1	ı	0	1	0	ı	3	1.1
	1-4	2	2.4	-	1.0	က	7.8	5	0.5	3	3.7	0	0.0	0	1	12	2.7	136	4.1	0	-	0	1	0	1	0	1	2	1.0
	< T >	0	0.0	0	0.0	0	0.0	2	0.8	0	0.0	0	0.0	0	1	1	1.0	11	1.3	0	1	0	1	0	1	0	1	0	0.0
	ALL	94	1.5	26	1.4	20	1.7	1142	4.1	196	11.1	14	3.4	2	1	222	5.1	10156	13.9	2	ı	6	I	0	1	4	I	89	1.8
BOTH SEXES	COMBINED	140	1.0	29	0.8	22	1.2	1518	2.6	235	6.4	19	2.2	2	ı	688	3.1	11981	7.8	3	-	11	ı	0	1	4	I	137	1.3
MEACHDE	MEASONE	No.	Rate	No.	Rate	No.	Rate	No.	Rate	No.	Rate	No.	Rate	No.	Rate	No.	Rate	No.	Rate	No.	Rate	No.	Rate	No.	Rate	No.	Rate	No.	Rate
VEAD	5	0	7107	0,100	0102	2011	7011	2012	2012	2012	2012	2044	1102	0040	2012	2012	2012	2010	2010	2011	- 107	2012	2012	2010	7010	2012	7107	2012	7107
COUNTRY/	AREA	-	Fortugal			30	ממומו	Republic	of Korea	Republic	of Moldova	00000	Heumon	3	canfillinou	o ciacano O	חסווומווומ	Russian	Federation	Saint Kitts	and Nevis	Soint Linio	Saillt Lucia	Saint Pierre	and Miquelon	Saint Vincent	and Grenadines		Serbia

Notes

Data from vital registration system with coverage estimated at 70-84%. Countries without the 'a' notation have vital registration systems with coverage estimated at 85% or higher. Data only available for codes W65-W74

No. Rate

MOTES	NOIES	7	2		ਲ									c	ਰ								च				
	45+	0	I	9	8.0	23	2.0	17	3.5	51	0.8	97	6.0	100	3.5	0	0.0	38	1.7	28	1.5	374	3.6	11	2.7	က	1.4
	25-44	0	I	-	0.2	က	0.4	-	0.3	46	9.0	24	0.3	28	1.9	2	2.7	10	8.0	4	0.4	161	1.5	1	0.3	-	0.5
	20–24	0	ı	0	0.0	0	0.0	0	0.0	16	9.0	-	0.1	12	1.3	0	0.0	0	0.0	0	0.0	28	1.1	0	0:0	2	3.1
	15–19	-	ı	0	0.0	0	0.0	0	0.0	20	0.8	-	0.1	6	1.1	0	0.0	0	0.0	-	0.4	45	1.8	0	0.0	0	0.0
FEMALES	10–14	0	I	0	0.0	0	0.0	0	0.0	46	2.0	0	0.0	æ	1.0	2	8.1	0	0.0	0	0.0	145	5.8	0	0:0	-	2.2
	2-6	0	I	0	0.0	-	0.8	0	0.0	38	1.5	2	0.2	13	1.6	1	3.9	-	0.4	0	0.0	194	8.2	0	0.0	0	0.0
	1-4	0	I	-	1.3	4	3.7	0	0.0	92	4.2	5	0.5	13	1.9	7	10.4	0	0.0	0	0:0	151	8.7	1	2.2	က	8.1
	\ -	0	ı	0	0.0	0	0.0	0	0.0	6	1.6	2	0.8	က	1.6	0	0.0	0	0.0	0	0.0	7	1.7	0	0.0	0	0.0
	ALL	-	I	∞	0.4	31	1.0	18	6.0	319	1.2	132	0.4	216	2.2	7	2.5	49	9.0	33	0.5	1106	3.6	13	0.9	10	1.6
	45+	2	1	15	2.1	78	8.2	23	5.4	180	3.9	295	3.1	259	10.0	9	10.1	06	4.4	45	2.7	1146	12.5	15	4.0	10	5.3
	25-44	-	ı	4	0.7	41	4.7	9	1.9	278	3.7	109	1.4	214	7.1	6	11.4	22	2.0	14	1.2	1113	10.6	2	9.0	18	9.0
	20–24	0	1	-	9.0	7	3.3	2	3.0	105	4.0	14	77	73	8.0	3	12.8	7	2.1	2	9.0	164	6.2	0	0.0	2	7.6
	15–19	-	ı	-	0.8	6	4.8	0	0:0	113	4.5	10	6:0	88	10.2	4	18.0	0	0.0	2	2.1	170	6.4	5	6.2	9	10.8
MALES	10–14	0	ı	-	9.0	က	2.1	0	0:0	126	5.3	-	0.1	33	3.9	2	7.9	-	0.4	0	0:0	175	6.7	-	1.5	0	0.0
	5–9	-	ı	-	6:0	2	1.5	-	2.1	144	2.7	9	0.5	19	2.2	0	0.0	2	0.7	0	0:0	447	18.0	1	1.6	2	4.5
	4	0	I	2	2.5	က	2.6	0	0.0	160	7.2	6	0.9	56	3.6	2	9.9	-	0.4	က	1.9	358	19.6	0	0.0	2	5.2
	<u>^</u>	0	I	0	0.0	-	3.2	0	0.0	10	1.7	က	1.2	4	2.1	0	0.0	0	0.0	0	0.0	2	1.2	0	0.0	-	9.8
	ALL	2	I	22	1.3	144	4.9	32	2.5	1115	4.3	447	1.5	716	7.2	26	10.0	126	2.0	69	1.4	3578	11.2	24	2.1	44	6.5
BOTH SEXES	COMBINED	9	1	33	8.0	175	2.9	20	1.7	1434	2.7	579	6:0	932	4.7	33	6.2	175	1.4	102	1.0	4684	7.3	37	1.5	54	4.1
MEASIDE	MEASURE	No.	Rate	No.	Rate	No.	Rate	No.	Rate	No.	Rate	No.	Rate	No.	Rate	No.	Rate	No.	Rate	No.	Rate	No.	Rate	No.	Rate	No.	Rate
VEAD	IEAN	0	7107	7	7011	0	0102	0,000	0107	0710	2010	0.00	7107	9000	2002	0000	6007	0.00	7107	0,000	0107	9000	2002	0,000	0107	0000	2008
COUNTRY/	AREA	00000	Seychenes		Singapore	9	SIUVAKIA		SIOVEINA	4+100 00134	South Allica		opalli	-z-	on Lanka	Control of the contro	Surmame		Ilanawo	1	OWILETIALIU	F	IIIaliaiiu	The former Yu-	gosiav Republic of Macedonia	Trinidad	and Tobago

Notes a

Q

Data from vital registration system with coverage estimated at 70–84%. Countries without the 'a' notation have vital registration systems with coverage estimated at 85% or higher. Data only available for codes W65–W74

No. Rate

MOTES	NO ES	C	ত			7	<u> </u>							c	ष				
	45+	œ	0.1	16	ı	224	1.9	94	0.7	250	8.0	20	3.0	21	6.0	7	0.2	2	1
	25-44	4	0.0	0	1	93	1.4	32	0.4	233	9.0	9	1.3	37	1.0	6	0.2	0	1
	20–24	-	0.0	0	ı	Ξ	0.7	7	0.3	61	9.0	0	0.0	13	1.0	4	0.3	0	1
	15–19	2	0.1	0	ı	23	1.9	-	0.1	33	0.3	4	3.1	14	6.0	10	0.7	0	1
FEMALES	10–14	2	0.1	0	ı	56	2.7	3	0.2	27	0.3	2	1.6	37	2.3	12	6.0	0	1
	9-6	က	0.1	0	ı	13	1.3	0	0.0	37	0.4	2	1.6	35	2.5	17	1.2	0	1
	1-4	Ξ	0.5	0	ı	18	1.9	4	0.3	159	2.0	2	2.1	182	18.4	40	3.5	0	1
	<u>^</u>	-	0.2	0	ı	2	0.8	0	0.0	25	1.3	0	0.0	4	1.6	7	2.4	0	1
	ALL	32	0.1	16	ı	410	1.6	141	0.4	1125	0.7	36	1.9	343	2.5	106	0.7	2	1
	45+	21	0.2	1	I	1113	14.2	245	2.0	1495	2.6	44	8.4	104	5.0	72	2.3	-	1
	25-44	30	0.3	0	ı	824	12.1	112	1.3	979	2.3	21	4.7	188	5.1	154	3.7	0	1
	20–24	16	0.5	0	I	159	9.4	34	1.5	366	3.3	6	7.2	35	2.7	81	0.9	0	1
	15–19	33	1.0	-	I	98	8.9	25	1.2	297	2.6	18	13.4	39	2.5	94	6.8	-	1
MALES	10–14	22	0.7	0	I	30	3.0	9	0.3	26	6.0	4	3.0	26	3.4	27	1.9	0	1
	6-9	16	0.5	0	I	20	4.6	4	0.2	106	1.0	2	1.6	74	5.1	32	2.2	0	1
	1-4	16	9.0	0	-	38	3.7	8	0.5	311	3.7	2	2.0	214	20.4	89	5.7	0	1
	^	-	0.2	0	I	2	0.8	3	0.7	34	1.6	0	0.0	0	0.0	11	3.6	0	1
	ALL	155	0.4	2	ı	2303	9.8	437	1.2	3687	2.4	101	0.9	710	5.6	539	3.6	2	1
BOTH SEXES	COMBINED	187	0.3	18	I	2713	5.5	578	0.8	4812	1.5	137	3.9	1053	4.0	645	2.1	4	1
MEACIDE	MEASONE	No.	Rate	No.	Rate	No.	Rate	No.	Rate	No.	Rate	No.	Rate	No.	Rate	No.	Rate	No.	Rate
VEAD	YEAR M		1107	0000	6007	0.00	2102	0.000	0102	2010	0102	0,000	0102	2000	0007	C	6007	0,000	7010
COUNTRY/	COUNTRY/ AREA		lulkey	Turks and	Caicos Islands		OKIALIE		Ollited Nillgdolli	United States	of America	2010	Oluguay	1000	UZDEKISTAII	Venezuela	(Bollyanan Republic of)	Virgin Islands	(USA)

### **Photography credits**

Cover: Getty Images/iStock/D. Freund Photography

Page ii: WHO/A. Kari

Page vi: Getty Images/iStock/Gremlin
Page viii: Getty Images/iStock/B. Hadyniak
Page x: Getty Images/iStock/Skynavin
Page 2: Getty Images/iStock/Peeterv

Page 4: Getty Images/iStock/G. Delmotte Photography

Page 8: WHO/SEARO/R. Kumar

Page 11: Getty Images/iStock/Mathess

Page 13: Getty Images/Stockbyte

Page 14: Getty Images/iStock/PeskyMonkey Page 16: Getty Images/iStock/Enviromantic

Page 17: Jonathan Guevarra

Page 20: Getty Images/iStock/M&H Sheppard

Page 21: Getty Images/iStock/EPSTOCK

Page 23: WHO/WPRO

Page 24, top: Getty Images/iStock/Lokibaho

Page 24, bottom: Aminur Rahman

Page 27: Getty Images/iStock/Motionteam Photo Press Page 29: Getty Images/iStock/D. Freund Photography

Page 31: Getty Images/iStock/Meinzahn

Page 32: Getty Images/iStock/Turhanyalcin

Page 34: Getty Images/iStock/Ruchos

Page 35: Getty Images/iStock/B. Hadyniak

Page 37: Getty Images/iStock/Hottest Tea

Page 38: Getty Images/Moment Open/Shibu Bhattacharjee

Page 40: Getty Images/iStock/Tina Baxter

Inside Cover: Getty Images/Moment Open/Yasir Arafat

### **Design and graphics**

AHOY Studios, ahoystudios.com

Made possible by funding from

### **Bloomberg Philanthropies**



### **WORLD HEALTH ORGANIZATION**

DEPARTMENT FOR MANAGEMENT OF NCDS, DISABILITY, VIOLENCE AND INJURY PREVENTION (NVI)

20 AVENUE APPIA | 1211 GENEVA 27 | SWITZERLAND | PHONE +41 22 791 2881 WWW.WHO.INT/VIOLENCE\_INJURY\_PREVENTION

World Health Organization ISBN 978 92 4 156478 6

